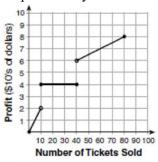
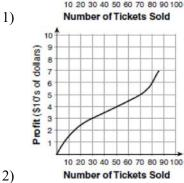
#### 0617AI

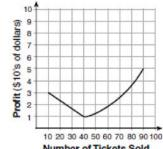
1 To keep track of his profits, the owner of a carnival booth decided to model his ticket sales on a graph. He found that his profits only declined when he sold between 10 and 40 tickets. Which graph could represent his profits?

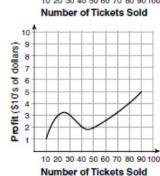
3)

4)









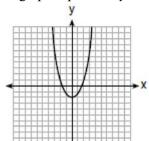
- 2 The formula for the surface area of a right rectangular prism is A = 2lw + 2hw + 2lh, where l, w, and h represent the length, width, and height, respectively. Which term of this formula is *not* dependent on the height?
  - 1) A

3) 2*hw* 

2) 2*lw* 

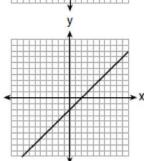
4) 2*lh* 

3 Which graph represents  $y = \sqrt{x-2}$ ?



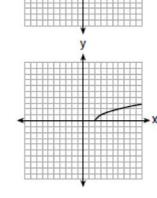
1)

2)

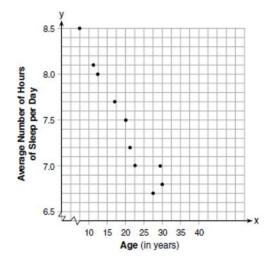


3)

4)



4 A student plotted the data from a sleep study as shown in the graph below.



The student used the equation of the line y = -0.09x + 9.24 to model the data. What does the rate of change represent in terms of these data?

- 1) The average number of hours of sleep per 3) day increases 0.09 hour per year of age.
- 2) The average number of hours of sleep per 4) day decreases 0.09 hour per year of age.
- The average number of hours of sleep per day increases 9.24 hours per year of age.
- The average number of hours of sleep per day decreases 9.24 hours per year of age.

1) Lynn, only

3) Anne, only

2) Jude, only

4) Both Lynn and Jude

6 Which expression is equivalent to  $16x^4 - 64$ ?

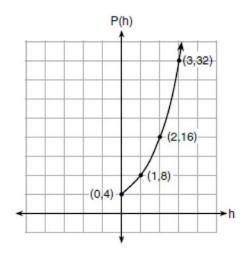
1)  $(4x^2 - 8)^2$ 

3)  $(4x^2+8)(4x^2-8)$ 

2)  $(8x^2 - 32)^2$ 

4)  $(8x^2 + 32)(8x^2 - 32)$ 

7 Vinny collects population data, P(h), about a specific strain of bacteria over time in hours, h, as shown in the graph below.



Which equation represents the graph of P(h)?

1)  $P(h) = 4(2)^h$ 

3)  $P(h) = 3h^2 + 0.2h + 4.2$ 

 $2) \quad P(h) = \frac{46}{5} h + \frac{6}{5}$ 

4)  $P(h) = \frac{2}{3}h^3 - h^2 + 3h + 4$ 

8 What is the solution to the system of equations below?

$$y = 2x + 8$$

3(-2x+y)=12

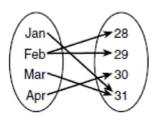
1) no solution

3) (-1,6)

2) infinite solutions

 $4) \quad \left(\frac{1}{2},9\right)$ 

9 A mapping is shown in the diagram below.



This mapping is

- 1) a function, because Feb has two outputs, 28 and 29
- 2) a function, because two inputs, Jan and Mar, result in the output 31
- 3) not a function, because Feb has two outputs, 28 and 29
- 4) not a function, because two inputs, Jan and Mar, result in the output 31
- 10 Which polynomial function has zeros at -3, 0, and 4?

1) 
$$f(x) = (x+3)(x^2+4)$$

3) 
$$f(x) = x(x+3)(x-4)$$

2) 
$$f(x) = (x^2 - 3)(x - 4)$$

4) 
$$f(x) = x(x-3)(x+4)$$

Jordan works for a landscape company during his summer vacation. He is paid \$12 per hour for mowing lawns and \$14 per hour for planting gardens. He can work a maximum of 40 hours per week, and would like to earn at least \$250 this week. If *m* represents the number of hours mowing lawns and *g* represents the number of hours planting gardens, which system of inequalities could be used to represent the given conditions?

1) 
$$m+g \le 40$$

3) 
$$m+g \le 40$$

$$12m + 14g \ge 250$$

$$12m + 14g \le 250$$

$$2) \quad m+g \ge 40$$

4) 
$$m+g \ge 40$$

$$12m + 14g \le 250$$

$$12m + 14g \ge 250$$

12 Anne invested \$1000 in an account with a 1.3% annual interest rate. She made no deposits or withdrawals on the account for 2 years. If interest was compounded annually, which equation represents the balance in the account after the 2 years?

1) 
$$A = 1000(1 - 0.013)^2$$

3) 
$$A = 1000(1 - 1.3)^2$$

2) 
$$A = 1000(1 + 0.013)^2$$

4) 
$$A = 1000(1+1.3)^2$$

13 Which value would be a solution for x in the inequality 47 - 4x < 7?

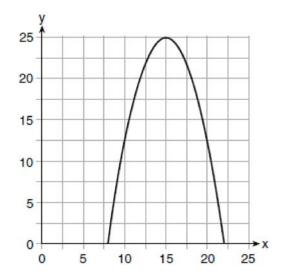
Bella recorded data and used her graphing calculator to find the equation for the line of best fit. She then used the correlation coefficient to determine the strength of the linear fit. Which correlation coefficient represents the strongest linear relationship?

15 The heights, in inches, of 12 students are listed below.

Which statement best describes the spread of these data?

- 1) The set of data is evenly spread.
- 3) The set of data is skewed because 59 is the only value below 60.
- 2) The median of the data is 59.5.
- 4) 79 is an outlier, which would affect the standard deviation of these data.

16 The graph of a quadratic function is shown below.



An equation that represents the function could be

1) 
$$q(x) = \frac{1}{2}(x+15)^2 - 25$$

3) 
$$q(x) = \frac{1}{2}(x-15)^2 + 25$$

2) 
$$q(x) = -\frac{1}{2}(x+15)^2 - 25$$

4) 
$$q(x) = -\frac{1}{2}(x-15)^2 + 25$$

#### Which statement is true about the quadratic functions g(x), shown in the table below, and $f(x) = (x-3)^2 + 2$ ?

X	g(x)	
0	4	
1	-1	
2	-4	
3	-5	
4	-4	
5	-1	
6	4	

They have the same vertex. 1)

2) They have the same zeros.

They have the same axis of symmetry. 3)

4) They intersect at two points.

18 Given the function f(n) defined by the following:

$$f(1) = 2$$

$$f(n) = -5f(n-1) + 2$$

Which set could represent the range of the function?

 $\{2,4,6,8,\dots\}$ 

3)  $\{-8, -42, -208, 1042, \dots\}$ 

2)  $\{2,-8,42,-208,\dots\}$ 

4)  $\{-10,50,-250,1250,\dots\}$ 

19 An equation is given below.

$$4(x-7) = 0.3(x+2) + 2.11$$

The solution to the equation is

1) 8.3

3) 3

2) 8.7

20 A construction worker needs to move 120 ft<sup>3</sup> of dirt by using a wheelbarrow. One wheelbarrow load holds 8 ft<sup>3</sup> of dirt and each load takes him 10 minutes to complete. One correct way to figure out the number of hours he would need to complete this job is

1) 
$$\frac{120 \text{ ft}^3}{1} \bullet \frac{10 \text{ min}}{1 \text{ load}} \bullet \frac{60 \text{ min}}{1 \text{ hr}} \bullet \frac{1 \text{ load}}{8 \text{ ft}^3}$$
 3)  $\frac{120 \text{ ft}^3}{1} \bullet \frac{1 \text{ load}}{10 \text{ min}} \bullet \frac{8 \text{ ft}^3}{1 \text{ load}} \bullet \frac{1 \text{ hr}}{60 \text{ min}}$ 
2)  $\frac{120 \text{ ft}^3}{1} \bullet \frac{60 \text{ min}}{1 \text{ hr}} \bullet \frac{8 \text{ ft}^3}{10 \text{ min}} \bullet \frac{1}{1 \text{ load}}$  4)  $\frac{120 \text{ ft}^3}{1} \bullet \frac{1 \text{ load}}{8 \text{ ft}^3} \bullet \frac{10 \text{ min}}{1 \text{ load}} \bullet \frac{1 \text{ hr}}{60 \text{ min}}$ 

3) 
$$\frac{120 \text{ ft}^3}{1} \bullet \frac{1 \text{ load}}{10 \text{ min}} \bullet \frac{8 \text{ ft}^3}{1 \text{ load}} \bullet \frac{1 \text{ hr}}{60 \text{ min}}$$

2) 
$$\frac{120 \text{ ft}^3}{1} \bullet \frac{60 \text{ min}}{1 \text{ hr}} \bullet \frac{8 \text{ ft}^3}{10 \text{ min}} \bullet \frac{1}{1 \text{ load}}$$

4) 
$$\frac{120 \text{ ft}^3}{1} \bullet \frac{1 \text{ load}}{8 \text{ ft}^3} \bullet \frac{10 \text{ min}}{1 \text{ load}} \bullet \frac{1 \text{ hr}}{60 \text{ min}}$$

21 One characteristic of all linear functions is that they change by

- equal factors over equal intervals
- equal differences over equal intervals
- unequal factors over equal intervals
- unequal differences over equal intervals

22 What are the solutions to the equation  $x^2 - 8x = 10$ ?

1)  $4 \pm \sqrt{10}$ 

3)  $-4 \pm \sqrt{10}$ 4)  $-4 \pm \sqrt{26}$ 

2)  $4 \pm \sqrt{26}$ 

23 The formula for blood flow rate is given by  $F = \frac{p_1 - p_2}{r}$ , where F is the flow rate,  $p_1$  the initial pressure,  $p_2$  the final pressure, and r the resistance created by blood vessel size. Which formula can not be derived from the given formula?

1)  $p_1 = Fr + p_2$ 

3)  $r = F(p_2 - p_1)$ 

2)  $p_2 = p_1 - Fr$ 

4)  $r = \frac{p_1 - p_2}{F}$ 

24 Morgan throws a ball up into the air. The height of the ball above the ground, in feet, is modeled by the function  $h(t) = -16t^2 + 24t$ , where t represents the time, in seconds, since the ball was thrown. What is the appropriate domain for this situation?

 $0 \le t \le 1.5$ 

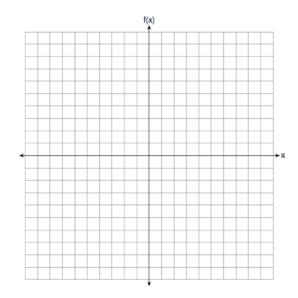
3)  $0 \le h(t) \le 1.5$ 

2)  $0 \le t \le 9$ 

4)  $0 \le h(t) \le 9$ 

25 Express in simplest form:  $(3x^2 + 4x - 8) - (-2x^2 + 4x + 2)$ 

26 Graph the function  $f(x) = -x^2 - 6x$  on the set of axes below.

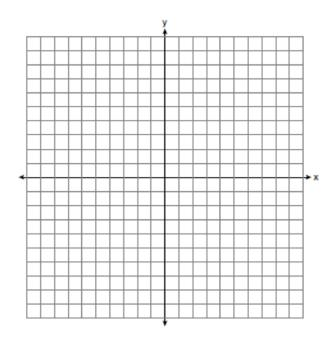


State the coordinates of the vertex of the graph.

- 27 State whether  $7 \sqrt{2}$  is rational or irrational. Explain your answer.
- 28 The value, v(t), of a car depreciates according to the function  $v(t) = P(.85)^t$ , where P is the purchase price of the car and t is the time, in years, since the car was purchased. State the percent that the value of the car decreases by each year. Justify your answer.
- 29 A survey of 100 students was taken. It was found that 60 students watched sports, and 34 of these students did not like pop music. Of the students who did *not* watch sports, 70% liked pop music. Complete the two-way frequency table.

	Watch Sports	Don't Watch Sports	Total
Like Pop			
Don't Like Pop			
Total			

30 Graph the inequality y + 4 < -2(x - 4) on the set of axes below.



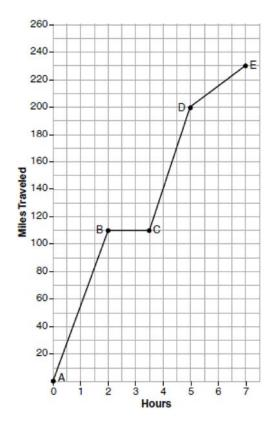
31 If  $f(x) = x^2$  and g(x) = x, determine the value(s) of x that satisfy the equation f(x) = g(x).

32 Describe the effect that each transformation below has on the function f(x) = |x|, where a > 0.

$$g(x) = |x - a|$$

$$h(x) = |x| - a$$

- 33 The function r(x) is defined by the expression  $x^2 + 3x 18$ . Use factoring to determine the zeros of r(x). Explain what the zeros represent on the graph of r(x).
- 34 The graph below models Craig's trip to visit his friend in another state. In the course of his travels, he encountered both highway and city driving.



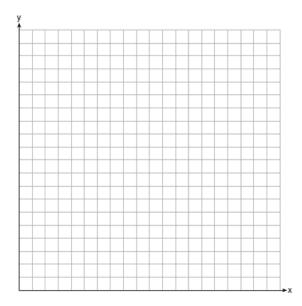
Based on the graph, during which interval did Craig most likely drive in the city? Explain your reasoning. Explain what might have happened in the interval between *B* and *C*. Determine Craig's average speed, to the *nearest tenth of a mile per hour*, for his entire trip.

35 Given: 
$$g(x) = 2x^2 + 3x + 10$$

$$k(x) = 2x + 16$$

Solve the equation g(x) = 2k(x) algebraically for x, to the *nearest tenth*. Explain why you chose the method you used to solve this quadratic equation.

- 36 Michael has \$10 in his savings account. Option 1 will add \$100 to his account each week. Option 2 will double the amount in his account at the end of each week. Write a function in terms of *x* to model each option of saving. Michael wants to have at least \$700 in his account at the end of 7 weeks to buy a mountain bike. Determine which option(s) will enable him to reach his goal. Justify your answer.
- 37 Central High School had five members on their swim team in 2010. Over the next several years, the team increased by an average of 10 members per year. The same school had 35 members in their chorus in 2010. The chorus saw an increase of 5 members per year. Write a system of equations to model this situation, where *x* represents the number of years since 2010. Graph this system of equations on the set of axes below.



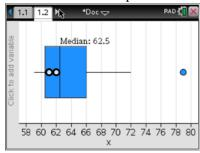
Explain in detail what each coordinate of the point of intersection of these equations means in the context of this problem.

#### 0617AI

#### **Answer Section**

```
1 ANS: 3
                      PTS: 2
                                         REF: 061701ai
                                                           NAT: F.IF.B.4
   TOP: Relating Graphs to Events
 2 ANS: 2
                      PTS: 2
                                         REF: 061702ai
                                                           NAT: A.SSE.A.1
   TOP: Dependent and Independent Variables
 3 ANS: 4
                      PTS: 2
                                         REF: 061703ai
                                                            NAT: F.IF.C.7
   TOP: Graphing Root Functions
                                         KEY: bimodalgraph
 4 ANS: 2
                      PTS: 2
                                         REF: 061704ai
                                                           NAT: S.ID.C.7
   TOP: Modeling Linear Functions
 5 ANS: 1
   f(3) = -2(3)^2 + 32 = -18 + 32 = 14
   PTS: 2
                      REF: 061705ai
                                         NAT: F.IF.A.2
                                                            TOP: Functional Notation
 6 ANS: 3
                      PTS: 2
                                                            NAT: A.SSE.A.2
                                         REF: 061706ai
   TOP: Factoring the Difference of Perfect Squares
                                                            KEY: higher power
 7 ANS: 1
                      PTS: 2
                                         REF: 061707ai
                                                           NAT: F.LE.A.2
   TOP: Families of Functions
 8 ANS: 1
   3(-2x + 2x + 8) = 12
         24 \neq 12
   PTS: 2
                      REF: 061708ai
                                         NAT: A.REI.C.6
                                                            TOP: Solving Linear Systems
   KEY: substitution
 9 ANS: 3
                      PTS: 2
                                         REF: 061709ai
                                                            NAT: F.IF.A.1
                                         KEY: ordered pairs
   TOP: Defining Functions
10 ANS: 3
                      PTS: 2
                                         REF: 061710ai
                                                            NAT: A.APR.B.3
   TOP: Zeros of Polynomials
11 ANS: 1
                      PTS: 2
                                         REF: 061711ai
                                                           NAT: A.CED.A.3
   TOP: Modeling Systems of Linear Inequalities
12 ANS: 2
                      PTS: 2
                                                           NAT: F.BF.A.1
                                         REF: 061712ai
   TOP: Modeling Exponential Functions
13 ANS: 4
   47 - 4x < 7
      -4x < -40
        x > 10
   PTS: 2
                      REF: 061713ai
                                         NAT: A.REI.B.3
                                                            TOP: Interpreting Solutions
14 ANS: 1
                      PTS: 2
                                         REF: 061714ai
                                                           NAT: S.ID.C.8
   TOP: Correlation Coefficient
```

- 15 ANS: 4
  - (1) The box plot indicates the data is not evenly spread. (2) The median is 62.5. (3) The data is skewed because the mean does not equal the median. (4) an outlier is greater than  $Q3 + 1.5 \cdot IRQ = 66 + 1.5(66 60.5) = 74.25$ .



- PTS: 2
- REF: 061715ai
- NAT: S.ID.A.3
- TOP: Central Tendency and Dispersion

Vertex (15,25), point (10,12.5) 
$$12.5 = a(10-15)^2 + 25$$

$$-12.5 = 25a$$

$$-\frac{1}{2}=a$$

- PTS: 2
- REF: 061716ai
- NAT: F.IF.C.8
- TOP: Vertex Form of a Quadratic

- 17 ANS: 3
  - x = 3
  - PTS: 2
- REF: 061717ai
- NAT: F.IF.C.9
- **TOP:** Comparing Functions

18 ANS: 2

$$f(1) = 2$$
;  $f(2) = -5(2) + 2 = -8$ ;  $f(3) = -5(-8) + 2 = 42$ ;  $f(4) = -5(42) + 2 = -208$ 

- PTS: 2
- REF: 061718ai
- NAT: F.IF.A.3
- TOP: Sequences

- KEY: recursive
- 19 ANS: 1

$$4(x-7) = 0.3(x+2) + 2.11$$

$$4x - 28 = 0.3x + 0.6 + 2.11$$

$$3.7x - 28 = 2.71$$

$$3.7x = 30.71$$

$$x = 8.3$$

- PTS: 2
- REF: 061719ai
- NAT: A.REI.B.3
- TOP: Solving Linear Equations

- KEY: decimals
- 20 ANS: 4
- PTS: 2
- REF: 061720ai
- NAT: N.Q.A.1
- TOP: Conversions KEY: dimensional analysis
- 21 ANS: 3
- PTS: 2
- REF: 061721ai
- NAT: F.LE.A.1

**TOP:** Families of Functions

$$x^2 - 8x + 16 = 10 + 16$$

$$(x-4)^2 = 26$$

$$x - 4 = \pm \sqrt{26}$$

$$x = 4 \pm \sqrt{26}$$

PTS: 2

REF: 061722ai

NAT: A.REI.B.4

**TOP:** Solving Quadratics

KEY: completing the square

23 ANS: 3

PTS: 2

REF: 061723ai

NAT: A.CED.A.4

TOP: Transforming Formulas

24 ANS: 1

$$0 = -16t^2 + 24t$$

$$0 = -8t(2t - 3)$$

$$t = 0, \frac{3}{2}$$

PTS: 2

REF: 061724ai

NAT: F.IF.B.4

TOP: Graphing Quadratic Functions

KEY: context

25 ANS:

$$5x^2 - 10$$

PTS: 2

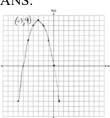
REF: 061725ai

NAT: A.APR.A.1

TOP: Operations with Polynomials

KEY: subtraction

26 ANS:



PTS: 2

REF: 061726ai

NAT: F.IF.B.4

TOP: Graphing Quadratic Functions

KEY: no context

27 ANS:

 $7 - \sqrt{2}$  is irrational because it can not be written as the ratio of two integers.

PTS: 2

REF: 061727ai

NAT: N.RN.B.3

TOP: Operations with Radicals

KEY: classify

28 ANS:

1 - 0.85 = 0.15 = 15% To find the rate of change of an equation in the form  $y = ab^x$ , subtract b from 1.

PTS: 2

REF: 061728ai

NAT: F.LE.B.5

**TOP:** Modeling Exponential Functions

	Watch Sports	Don't Watch Sports	Total
Like Pop	26	28	54
Don't Like Pop	34	12	46
Total	60	40	100

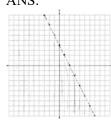
PTS: 2

REF: 061729ai

NAT: S.ID.B.5

TOP: Frequency Tables

KEY: two-way 30 ANS:



y < -2x + 4

PTS: 2

REF: 061730ai

NAT: A.REI.D.12

TOP: Graphing Linear Inequalities

31 ANS:

$$x^2 = x$$

$$x^2 - x = 0$$

$$x(x-1)=0$$

$$x = 0, 1$$

PTS: 2

REF: 061731ai

NAT: A.REI.D.11

TOP: Quadratic-Linear Systems

32 ANS:

g(x) is f(x) shifted right by a, h(x) is f(x) shifted down by a.

PTS: 2

REF: 061732ai

NAT: F.BF.B.3

TOP: Graphing Absolute Value Functions

33 ANS:

 $x^2 + 3x - 18 = 0$  The zeros are the x-intercepts of r(x).

$$(x+6)(x-3)=0$$

$$x = -6.3$$

PTS: 4

REF: 061733ai

NAT: A.APR.B.3

TOP: Zeros of Polynomials

34 ANS:

*D-E*, because his speed was slower. Craig may have stayed at a rest stop during *B-C*.  $\frac{230-0}{7-0} \approx 32.9$ 

PTS: 4

REF: 061734ai

NAT: F.IF.B.4

TOP: Relating Graphs to Events

 $2x^{2} + 3x + 10 = 4x + 32 \quad x = \frac{1 \pm \sqrt{(-1)^{2} - 4(2)(-22)}}{2(2)} \approx -3.1, 3.6.$  Quadratic formula, because the answer must be  $2x^2 - x - 22 = 0$ 

to the nearest tenth.

PTS: 4

REF: 061735ai

NAT: A.REI.D.11 TOP: Quadratic-Linear Systems

36 ANS:

f(x) = 10 + 100x,  $g(x) = 10(2)^x$ ; both, since f(7) = 10 + 100(7) = 710 and  $g(7) = 10(2)^7 = 1280$ 

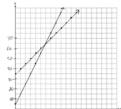
PTS: 4

REF: 061736ai

NAT: F.LE.A.3

**TOP:** Families of Functions

37 ANS:



y = 10x + 5

In 2016, the swim team and chorus will each have 65 members.

y = 5x + 35

PTS: 6

REF: 061737ai

NAT: A.REI.C.6

TOP: Graphing Linear Systems