The University of the State of New York REGENTS HIGH SCHOOL EXAMINATION

# GEOMETRY

Wednesda	ay, August	17, 2022 —	12:30 to 3:30 p.m., only
Student Name:	$M_{V}$ ,	51601	
School Name:	JMJ	$\gamma \rho$	

The possession or use of any communications device is strictly prohibited when taking this examination. If you have or use any communications device, no matter how briefly, your examination will be invalidated and no score will be calculated for you.

Print your name and the name of your school on the lines above.

A separate answer sheet for **Part I** has been provided to you. Follow the instructions from the proctor for completing the student information on your answer sheet.

This examination has four parts, with a total of 35 questions. You must answer all questions in this examination. Record your answers to the Part I multiple-choice questions on the separate answer sheet. Write your answers to the questions in **Parts II**, **III**, and **IV** directly in this booklet. All work should be written in pen, except for graphs and drawings, which should be done in pencil. Clearly indicate the necessary steps, including appropriate formula substitutions, diagrams, graphs, charts, etc. Utilize the information provided for each question to determine your answer. Note that diagrams are not necessarily drawn to scale.

The formulas that you may need to answer some questions in this examination are found at the end of the examination. This sheet is perforated so you may remove it from this booklet.

Scrap paper is not permitted for any part of this examination, but you may use the blank spaces in this booklet as scrap paper. A perforated sheet of scrap graph paper is provided at the end of this booklet for any question for which graphing may be helpful but is not required. You may remove this sheet from this booklet. Any work done on this sheet of scrap graph paper will *not* be scored.

When you have completed the examination, you must sign the statement printed at the end of the answer sheet, indicating that you had no unlawful knowledge of the questions or answers prior to the examination and that you have neither given nor received assistance in answering any of the questions during the examination. Your answer sheet cannot be accepted if you fail to sign this declaration.

### Notice...

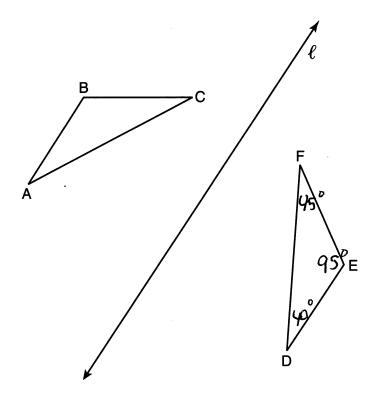
A graphing calculator, a straightedge (ruler), and a compass must be available for you to use while taking this examination.

 Part I

Answer all 24 questions in this part. Each correct answer will receive 2 credits. No partial credit will be allowed. Utilize the information provided for each question to determine your answer. Note that diagrams are not necessarily drawn to scale. For each statement or question, choose the word or expression that, of those given, best completes the statement or answers the question. Record your answers on your separate answer sheet. [48]

> Use this space for computations.

1 In the diagram below,  $\triangle ABC$  is reflected over line  $\ell$  to create  $\triangle DEF.$ 



If  $m \angle A = 40^\circ$  and  $m \angle B = 95^\circ$ , what is  $m \angle F$ ?

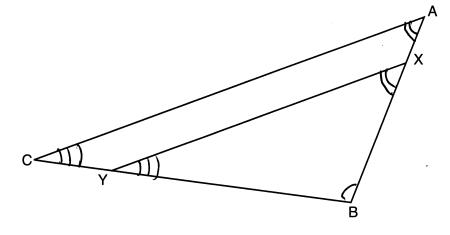


Geometry – Aug. '22

[3]

[OVER]

- **2** The diagram below shows triangle *ABC* with point *X* on side  $\overline{AB}$  and point *Y* on side  $\overline{CB}$ .
- Use this space for computations.



Which information is sufficient to prove that  $\triangle BXY \sim \triangle BAC$ ?

- (1)  $\angle B$  is a right angle. (2)  $\overline{XY}$  is parallel to  $\overline{AC}$ .
- (3)  $\triangle ABC$  is isosceles.

(4)  $\overline{AX} \cong \overline{CY}$ 

- **3** Quadrilateral *MATH* is congruent to quadrilateral *WXYZ*. Which statement is always true?
  - (1) MA = XY

(2)  $m \angle H = m \angle W$ 

(3) Quadrilateral WXYZ can be mapped onto quadrilateral MATH using a sequence of rigid motions.

- (4) Quadrilateral *MATH* and quadrilateral *WXYZ* are the same shape, but not necessarily the same size.
- **4** A quadrilateral has diagonals that are perpendicular but *not* congruent. This quadrilateral could be
  - (1) a square
- (3) a rectangle
- (2) a rhombus
- (4) an isosceles trapezoid

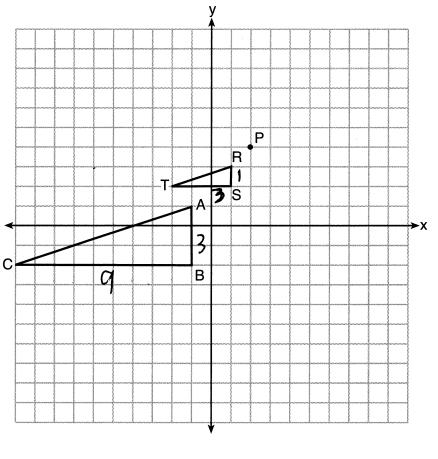
**5** Which regular polygon has a minimum rotation of 36° about its center that carries the polygon onto itself?

Use this space for computations.

(1) pentagon
(2) octagon
(3) nonagon
(4) decagon

 $\frac{360}{n} = 36$ n = 10

**6** On the set of axes below,  $\triangle RST$  is the image of  $\triangle ABC$  after a dilation centered at point *P*.



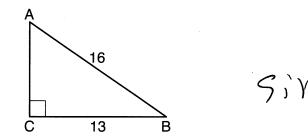
The scale factor of the dilation that maps  $\triangle ABC$  onto  $\triangle RST$  is  $(1) \frac{1}{3} \qquad (3) 3$ 

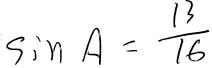
(2) 2

(4)  $\frac{2}{3}$ 

7 In the diagram of  $\triangle ABC$  below,  $m \angle C = 90^{\circ}$ , CB = 13, and AB = 16.

Use this space for computations.






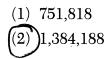
A~54

What is the measure of  $\angle A$ , to the *nearest degree*?

- (1)  $36^{\circ}$  (3)  $51^{\circ}$
- (2)  $39^{\circ}$  (4)  $54^{\circ}$
- 8 The Pyramid of Memphis, in Tennessee, stands 107 yards tall and has a square base whose side is 197 yards long.



What is the volume of the Pyramid of Memphis, to the *nearest* cubic yard?

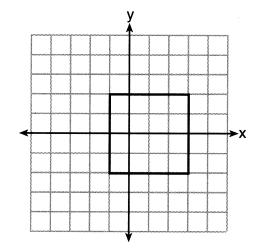


(3) 2,076,212
(4) 4,152,563

± (197)€107)

**9** A square is graphed on the set of axes below, with vertices at (-1,2), (-1,-2), (3,-2), and (3,2).

Use this space for computations.



Which transformation would not carry the square onto itself?


(1) reflection over the y-axis

(2) reflection over the *x*-axis

- (3) rotation of 180 degrees around point (1,0)
- (4) reflection over the line y = x 1
- 10 If scalene triangle XYZ is similar to triangle QRS and  $m \angle X = 90^{\circ}$ , which equation is always true?
  - (1)  $\sin Y = \sin S$ (2)  $\cos R = \cos Z$ (3)  $\cos Y = \sin Q$ (4)  $\sin R = \cos Z$

11 A plane intersects a cylinder perpendicular to its bases.

Use this space for computations.



This cross section can be described as a

(1) rectangle (2) parabola (3) triangle(4) circle

- 12 An equation of line p is  $y = \frac{1}{3}x + 4$ . An equation of line q is  $y = \frac{2}{3}x + 8$ . Which statement about lines p and q is true?
  - (1) A dilation of  $\frac{1}{2}$  centered at the origin will map line q onto line p.

A dilation of 2 centered at the origin will map line p onto line q.

(3) Line q is not the image of line p after a dilation because the lines are not parallel.

- (4) Line q is not the image of line p after a dilation because the lines do not pass through the origin.
- 13 The coordinates of the endpoints of  $\overline{SC}$  are S(-7,3) and C(2,-6). If point M is on  $\overline{SC}$ , what are the coordinates of M such that M:MC is 1:2?

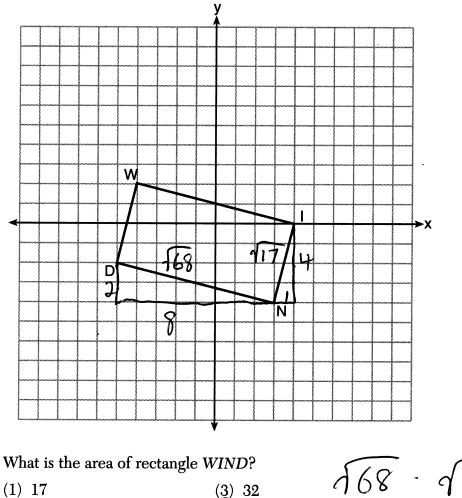
$$\begin{array}{c} (1) (-4,0) \\ (2) (0,-4) \\ -7 + \frac{1}{5} (2 - -7) \\ -7 + \frac{1}{5} (2 - -7) \\ -7 + \frac{1}{5} (-6 - 2) \\ -7 + \frac{1}{5} (-6 - 2)$$

Geometry - Aug. '22

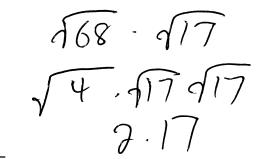
[OVER]

14 On the set of axes below, rectangle WIND has vertices with coordinates W(-4,2), I(4,0), N(3,-4), and D(-5,-2).

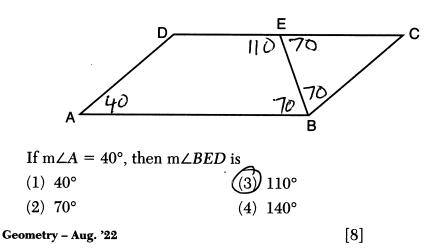
Use this space for computations.



- ) 34 (2) 31



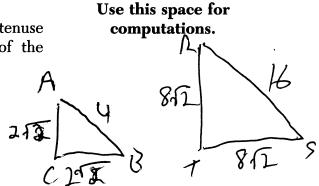
15 In parallelogram ABCD shown below,  $\overline{EB}$  bisects  $\angle ABC$ .



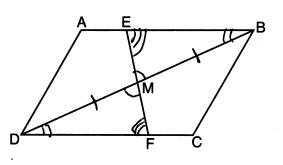
Assume isosales

16 In right triangles ABC and RST, hypotenuse AB = 4 and hypotenuse RS = 16. If  $\triangle ABC \sim \triangle RST$ , then 1:16 is the ratio of the corresponding

- (1) legs | ; 4



17 Parallelogram ABCD with diagonal  $\overline{DB}$  is drawn below. Line segment EF is drawn such that it bisects  $\overline{DB}$  at M.



Which triangle congruence method would prove that  $\triangle EMB \cong \triangle FMD$ ?

(1) ASA, only

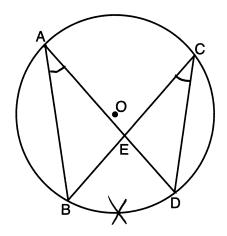
(3) both ASA and AAS

(2) AAS, only

(4) neither ASA nor AAS

18 In the diagram below of circle O, chords  $\overline{AD}$  and  $\overline{BC}$  intersect at E, and chords  $\overline{AB}$  and  $\overline{CD}$  are drawn.

# Use this space for computations.



Which statement must always be true?

(1) $\overline{AB} \cong \overline{CD}$	(3) $\angle B \cong \angle C$
(2) $\overline{AD} \cong \overline{BC}$	$\overbrace{(4)}^{\checkmark} \angle A \cong \angle C$

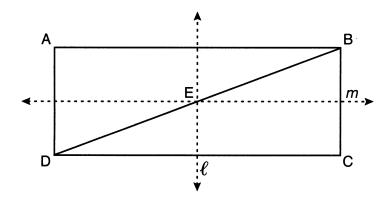
19 What are the coordinates of the center and length of the radius of the circle whose equation is  $x^2 + y^2 - 12y - 20.25 = 0$ ?

(1) center (0,6) and radius 7.5

- (2) center (0, -6) and radius 7.5
- (3) center (0,12) and radius 4.5

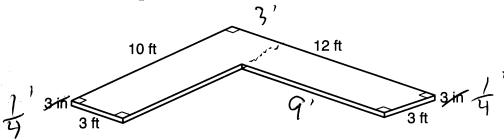
(4) center (0,-12) and radius 4.5  $\chi^{2} + \gamma^{2} - 1\lambda\chi + 36 = 20.25 + 36$   $\chi^{2} + (\gamma - 6)^{2} = 56.25$ J56.25 : 7.5

- Use this space for computations.
- **20** In the diagram below, *ABCD* is a rectangle, and diagonal *BD* is drawn. Line  $\ell$ , a vertical line of symmetry, and line *m*, a horizontal line of symmetry, intersect at point *E*.

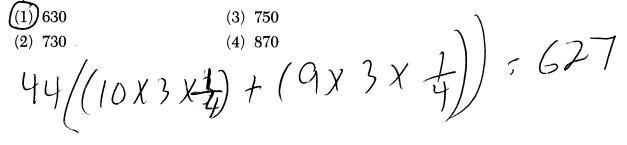


Which sequence of transformations will map  $\triangle ABD$  onto  $\triangle CDB$ ?

- (1) a reflection over line  $\ell$  followed by a 180° rotation about point *E*
- (2) a reflection over line  $\ell$  followed by a reflection over line m
- (3) a 180° rotation about point B
- (4) a reflection over  $\overline{DB}$
- 21 The diagram below models a countertop designed for a kitchen. The countertop is made of solid oak and is 3 inches thick.

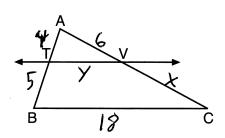


If oak weighs approximately 44 pounds per cubic foot, the approximate weight, in pounds, of the countertop is



### Use this space for computations.

**22** In the diagram below of  $\triangle ABC$ ,  $\overrightarrow{TV}$  intersects  $\overrightarrow{AB}$  and  $\overrightarrow{AC}$  at points T and V respectively, and  $m \angle ATV = m \angle ABC$ .

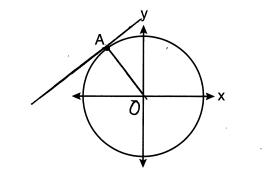


 $\frac{1}{5} \neq \frac{6}{X}$ 

X=7.5

If AT = 4, BC = 18, TB = 5, and AV = 6, what is the perimeter of quadrilateral TBCV? (1) 38.5 = 5 H8 +7.5+8(3) 40.5 (2) 39.5 (4) 44.9

### **23** A circle centered at the origin passes through A(-3,4).

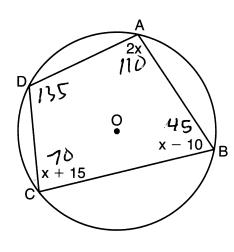


slope of OA is

What is the equation of the line tangent to the circle at *A*?

(1)  $y-4 = \frac{4}{3}(x+3)$ (3)  $y+4 = \frac{4}{3}(x-3)$ (2)  $y-4 = \frac{3}{4}(x+3)$ (4)  $y+4 = \frac{3}{4}(x-3)$  **24** In the diagram below, quadrilateral *ABCD* is inscribed in circle *O*,  $m \angle A = (2x)^{\circ}$ ,  $m \angle B = (x-10)^{\circ}$ , and  $m \angle C = (x+15)^{\circ}$ .

# Use this space for computations.



(3) 110°

35°

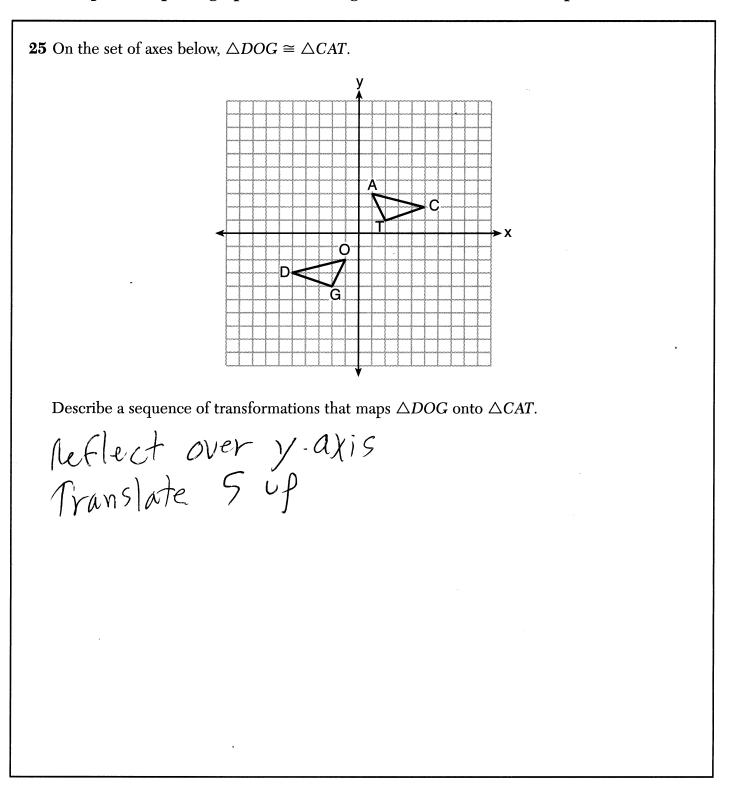
2x+x+15=/80 3x = 165 X - 55 180 - 45 = 135

### What is $m \angle D$ ?

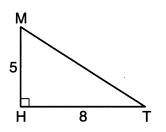
- (1) 55°
- $(2) 70^{\circ}$

#### Part II

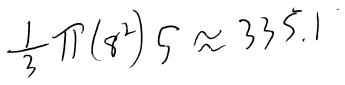
Answer all 7 questions in this part. Each correct answer will receive 2 credits. Clearly indicate the necessary steps, including appropriate formula substitutions, diagrams, graphs, charts, etc. Utilize the information provided for each question to determine your answer. Note that diagrams are not necessarily drawn to scale. For all questions in this part, a correct numerical answer with no work shown will receive only 1 credit. All answers should be written in pen, except for graphs and drawings, which should be done in pencil. [14]

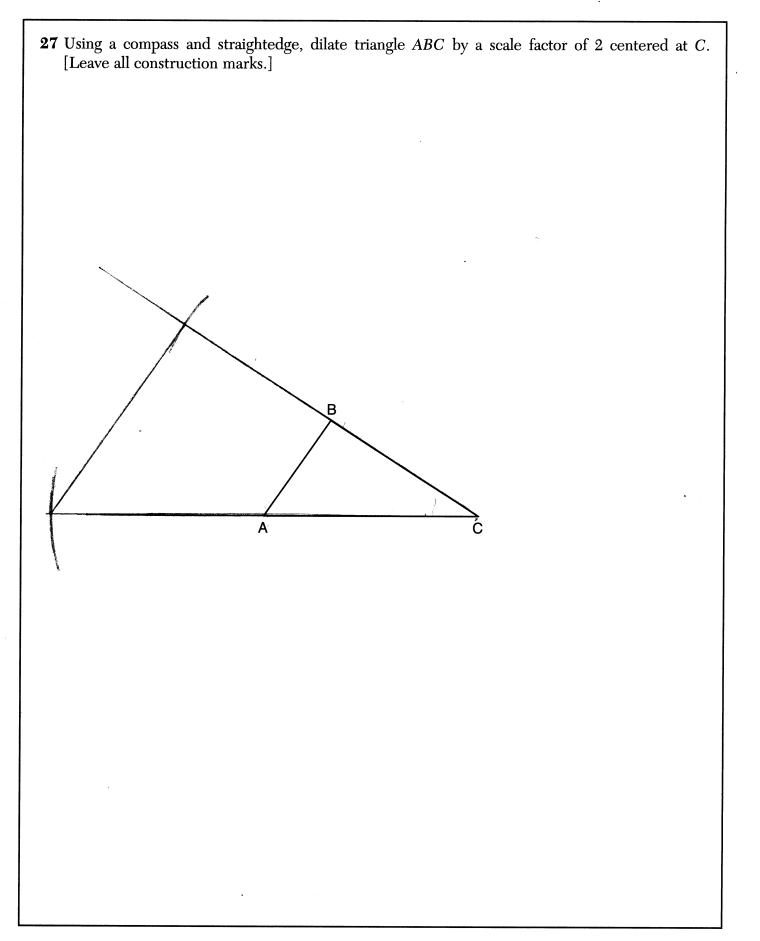


**26** In right triangle *MTH* shown below,  $m \angle H = 90^\circ$ , HT = 8, and HM = 5.




Determine and state, to the *nearest tenth*, the volume of the three-dimensional solid formed by rotating  $\triangle MTH$  continuously around  $\overline{MH}$ .





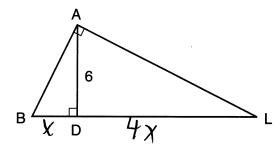
28 A rock-climbing wall at a local park has a right triangular section that slants toward the climber, as shown in the picture below. The height of the wall is 5 meters and the slanted section begins 1.2 meters up the wall at an angle of 14 degrees.



Determine and state, to the *nearest hundredth*, the number of meters in the length of the section of the wall that is slanted (hypotenuse).

betermine and state, to the *nearest hundreat* section of the wall that is slanted (hypotenuse).  $COS 14^{\circ} \frac{3.8}{X}$  $X \approx 3.92$ 

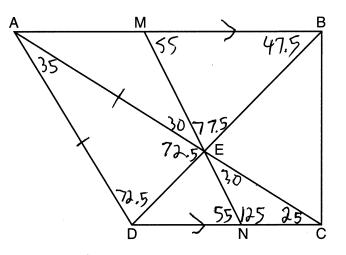
**29** In the diagram below of right triangle *BAL*, altitude  $\overline{AD}$  is drawn to hypotenuse  $\overline{BDL}$ . The length of  $\overline{AD}$  is 6.



If the length of  $\overline{DL}$  is four times the length of  $\overline{BD}$ , determine and state the length of  $\overline{BD}$ .

4x.x.62
4x2 ,36
x2,9
ХчЭ

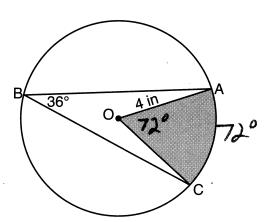
**30** Trapezoid <u>ABCD</u>, where  $\overline{AB} \parallel \overline{CD}$ , is shown below. Diagonals  $\overline{AC}$  and  $\overline{DB}$  intersect  $\overline{MN}$  at E, and  $\overline{AD} \cong \overline{AE}$ .



If  $m \angle DAE = 35^{\circ}$ ,  $m \angle DCE = 25^{\circ}$ , and  $m \angle NEC = 30^{\circ}$ , determine and state  $m \angle ABD$ .

47.5

**31** In the diagram below of circle *O*, the measure of inscribed angle *ABC* is 36° and the length of  $\overline{OA}$  is 4 inches.



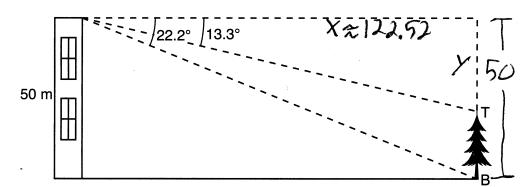
Determine and state, to the *nearest tenth of a square inch*, the area of the shaded sector.

 $\overline{\Pi}(4^2) \approx 10.1$ 

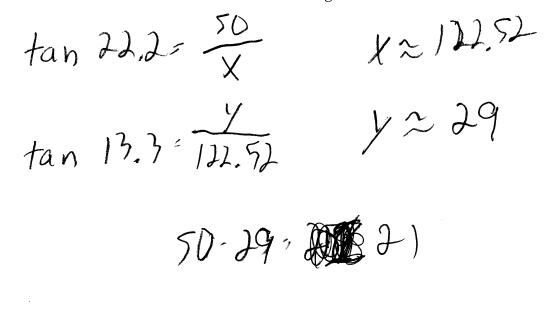
#### Part III

Answer all 3 questions in this part. Each correct answer will receive 4 credits. Clearly indicate the necessary steps, including appropriate formula substitutions, diagrams, graphs, charts, etc. Utilize the information provided for each question to determine your answer. Note that diagrams are not necessarily drawn to scale. For all questions in this part, a correct numerical answer with no work shown will receive only 1 credit. All answers should be written in pen, except for graphs and drawings, which should be done in pencil. [12]

**32** As modeled in the diagram below, a building has a height of 50 meters. The angle of depression from the top of the building to the top of the tree, T, is 13.3°. The angle of depression from the top of the building to the bottom of the tree, B, is 22.2°.

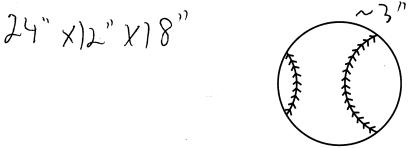


Determine and state, to the *nearest meter*, the height of the tree.



**33** The coordinates of the vertices of quadrilateral *HYPE* are H(-3,6), Y(2,9), P(8,-1), and E(3,-4). Prove HYPE is a rectangle. [The use of the set of axes below is optional.] (D) Grad HYPE out 10 Given H(-3, 6), Y(2, 9), P(8, -)) = (3, -4)D Flope of HY and D Slope Formula graphically PE is 2; slope of 3) The slopes of perpendicular
3) The slopes of perpendicular
3) The slopes of perpendicular
4) THE PELEH, I'MS are opposite reciprocals
4) THE FE, EHL HY
4) LH, LY LP, LE
4) Perpendicular lines Form right angles
4) And CH angles
4) The slopes of perpendicular lines form
4) THE PELEH, THE Perpendicular lines form
4) THE PELEH, THE Perpendicular lines form
4) THE PELEH, THE PELEH, THE Perpendicular lines form
4) THE PELEH, THE PEL ►X MPE is a restangle DArectangle has Four right 45. [22]Geometry – Aug. '22

34 A packing box for baseballs is the shape of a rectangular prism with dimensions of  $2 \text{ ft} \times 1 \text{ ft} \times 18$  in. Each baseball has a diameter of 2.94 inches.



Determine and state the maximum number of baseballs that can be packed in the box if they are stacked in layers and each layer contains an equal number of baseballs.

8x4x6 3192

The weight of a baseball is approximately 0.025 pound per cubic inch. Determine and state, to the *nearest pound*, the total weight of all the baseballs in the fully packed box.

 $192:(\frac{4}{5}\pi)(\frac{2.94}{2})(.025) = 54) bs$ 

#### Part IV

Answer the question in this part. A correct answer will receive 6 credits. Clearly indicate the necessary steps, including appropriate formula substitutions, diagrams, graphs, charts, etc. Utilize the information provided to determine your answer. Note that diagrams are not necessarily drawn to scale. A correct numerical answer with no work shown will receive only 1 credit. All answers should be written in pen, except for graphs and drawings, which should be done in pencil. [6]

**35** Given: Quadrilateral ABCD, AC and EF intersect at H, EF || AD, EF || BC, and  $AD \cong BC$ В Prove: (EH)(CH) = (FH)(AH)Guad ABCD, TEX EF Interset D Given H, EFILAD, EFILBE, AD = & Vertical angles are congruent LEWA = LFNC Divertical angles are congruent B Vertical angles are congruent B Transitive property of Parallel lines ABCD is a parallelogram D Quadrilateral with a pair of sides both parallel & congruent Sopposite sides of a parallelogian Balternate interior angles formal by parallel lines & transversal AB // CD LAEH = LCFH JAEH~AKFH (AH) (AH) Diresponding sides of similar triangles are proportional triangles are proportional product of means equals product of extremes EH A

[24]