The University of the State of New York REGENTS HIGH SCHOOL EXAMINATION

LIVING ENVIRONMENT

Wednesday, August 16, 2006 — 12:30 to 3:30 p.m., only

Student Name _____

School Name _____

Print your name and the name of your school on the lines above. Then turn to the last page of this booklet, which is the answer sheet for Part A and Part B–1. Fold the last page along the perforations and, slowly and carefully, tear off the answer sheet. Then fill in the heading of your answer sheet.

You are to answer <u>all</u> questions in all parts of this examination. Write your answers to the Part A and Part B–1 multiple-choice questions on the separate answer sheet. Write your answers for the questions in Parts B–2, C, and D directly in this examination booklet. All answers should be written in pen, except for graphs and drawings which should be done in pencil. You may use scrap paper to work out the answers to the questions, but be sure to record all your answers on the answer sheet and in this examination booklet.

When you have completed the examination, you must sign the statement printed on your separate answer sheet, indicating that you had no unlawful knowledge of the questions or answers prior to the examination and that you have neither given nor received assistance in answering any of the questions during the examination. Your answer sheet cannot be accepted if you fail to sign this declaration.

The use of any communications device is strictly prohibited when taking this examination. If you use any communications device, no matter how briefly, your examination will be invalidated and no score will be calculated for you.

DO NOT OPEN THIS EXAMINATION BOOKLET UNTIL THE SIGNAL IS GIVEN.

Part A

Answer all questions in this part. [30]

Directions (1-30): For *each* statement or question, write on your separate answer sheet the *number* of the word or expression that best completes the statement or answers the question.

- 1 The levels of organization for structure and function in the human body from least complex to most complex are
 - (1) systems \rightarrow organs \rightarrow tissues \rightarrow cells
 - (2) cells \rightarrow organs \rightarrow tissues \rightarrow systems
 - (3) tissues \rightarrow systems \rightarrow cells \rightarrow organs
 - (4) cells \rightarrow tissues \rightarrow organs \rightarrow systems
- 2 Genes are inherited, but their expressions can be modified by the environment. This statement explains why
 - (1) some animals have dark fur only when the temperature is within a certain range
 - (2) offspring produced by means of sexual reproduction look exactly like their parents
 - (3) identical twins who grow up in different homes have the same characteristics
 - (4) animals can be cloned, but plants cannot
- 3 Meat tenderizer contains an enzyme that interacts with meat. If meat is coated with tenderizer and then placed in a refrigerator for a short time, how would the enzyme be affected?
 - (1) It would be broken down.
 - (2) Its activity would slow down.
 - (3) Its shape would change.
 - (4) It would no longer act as an enzyme.
- 4 Which row in the chart below contains correct information concerning synthesis?

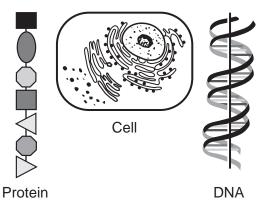
Row	Building Blocks	Substance Synthesized Using the Building Blocks
(1)	glucose molecules	DNA
(2)	simple sugars	protein
(3)	amino acids	enzyme
(4)	molecular bases	starch

5 Molecule *X* moves across a cell membrane by diffusion. Which row in the chart below best indicates the relationship between the relative concentrations of molecule *X* and the use of ATP for diffusion?

Row	Movement of Molecule X	Use of ATP
(1)	high concentration \rightarrow low concentration	used
(2)	high concentration \rightarrow low concentration	not used
(3)	low concentration \rightarrow high concentration	used
(4)	low concentration \rightarrow high concentration	not used

- 6 Which statement best compares a multicellular organism to a single-celled organism?
 - (1) A multicellular organism has organ systems that interact to carry out life functions, while a single-celled organism carries out life functions without using organ systems.
 - (2) A single-celled organism carries out fewer life functions than each cell of a multicellular organism.
 - (3) A multicellular organism always obtains energy through a process that is different from that used by a single-celled organism.
 - (4) The cell of a single-celled organism is always much larger than an individual cell of a multicellular organism.
- 7 Which statement indicates that different parts of the genetic information are used in different kinds of cells, even in the same organism?
 - (1) The cells produced by a zygote usually have different genes.
 - (2) As an embryo develops, various tissues and organs are produced.
 - (3) Replicated chromosomes separate during gamete formation.
 - (4) Offspring have a combination of genes from both parents.

8 Three structures are represented in the diagram below.



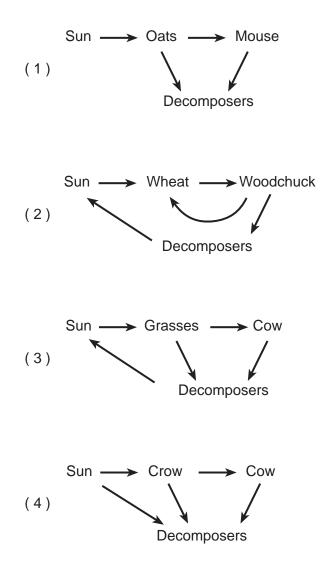
What is the relationship between these three structures?

- (1) DNA is made up of proteins that are synthesized in the cell.
- (2) Protein is composed of DNA that is stored in the cell.
- (3) DNA controls the production of protein in the cell.
- (4) The cell is composed only of DNA and protein.
- 9 In a group of mushrooms exposed to a poisonous chemical, only a few of the mushrooms survived. The best explanation for the resistance of the surviving mushrooms is that the resistance
 - (1) was transmitted to the mushrooms from the poisonous chemical
 - (2) resulted from the presence of mutations in the mushrooms
 - (3) was transferred through the food web to the mushrooms
 - (4) developed in response to the poisonous chemical
- 10 Which statement correctly describes the genetic makeup of the sperm cells produced by a human male?
 - (1) Each cell has pairs of chromosomes and the cells are usually genetically identical.
 - (2) Each cell has pairs of chromosomes and the cells are usually genetically different.
 - (3) Each cell has half the normal number of chromosomes and the cells are usually genetically identical.
 - (4) Each cell has half the normal number of chromosomes and the cells are usually genetically different.

- 11 In an environment that undergoes frequent change, species that reproduce sexually may have an advantage over species that reproduce asexually because the sexually reproducing species produce
 - (1) more offspring in each generation
 - (2) identical offspring
 - (3) offspring with more variety
 - (4) new species of offspring in each generation
- 12 Mutations that occur in skin or lung cells have little effect on the evolution of a species because mutations in these cells
 - (1) usually lead to the death of the organism
 - (2) cannot be passed on to offspring
 - (3) are usually beneficial to the organism
 - (4) lead to more serious mutations in offspring
- 13 The teeth of carnivores are pointed and are good for puncturing and ripping flesh. The teeth of herbivores are flat and are good for grinding and chewing. Which statement best explains these observations?
 - (1) Herbivores have evolved from carnivores.
 - (2) Carnivores have evolved from herbivores.
 - (3) The two types of teeth most likely evolved as a result of natural selection.
 - (4) The two types of teeth most likely evolved as a result of the needs of an organism.
- 14 What would most likely happen if most of the bacteria and fungi were removed from an ecosystem?
 - (1) Nutrients resulting from decomposition would be reduced.
 - (2) Energy provided for autotrophic nutrition would be reduced.
 - (3) The rate of mutations in plants would increase.
 - (4) Soil fertility would increase.
- 15 A certain bacterial colony originated from the division of a single bacterial cell. Each cell in this colony will most likely
 - (1) express adaptations unlike those of the other cells
 - (2) replicate different numbers of genes
 - (3) have a resistance to different antibiotics
 - (4) synthesize the same proteins and enzymes

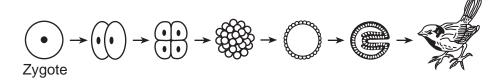
- 16 Removal of one ovary from a human female would most likely
 - (1) affect the production of eggs
 - (2) make fertilization impossible
 - (3) make carrying a fetus impossible
 - (4) decrease her ability to provide essential nutrients to an embryo
- 17 Which substance usually passes in the greatest amount through the placenta from the blood of the fetus to the blood of the mother?
 - (1) oxygen (3) amino acids
 - (2) carbon dioxide (4) glucose
- 18 An enzyme known as rubisco enables plants to use large amounts of carbon dioxide. This enzyme is most likely active in the
 - (1) nucleus (3) mitochondria
 - (2) vacuoles (4) chloroplasts
- 19 Starch molecules present in a maple tree are made from materials that originally entered the tree from the external environment as
 - (1) enzymes
 - (2) simple sugars
 - (3) amino acids
 - (4) inorganic compounds
- 20 Which change in a sample of pond water could indicate that heterotrophic microbes were active?
 - (1) increase in ozone level
 - (2) increase in glucose level
 - (3) decrease in oxygen level
 - (4) decrease in carbon dioxide level
- 21 Some human white blood cells help destroy pathogenic bacteria by
 - (1) causing mutations in the bacteria
 - (2) engulfing and digesting the bacteria
 - (3) producing toxins that compete with bacterial toxins
 - (4) inserting part of their DNA into the bacterial cells

22 Four students each drew an illustration to show the flow of energy in a field ecosystem. Which illustration is *most* accurate?



- 23 As succession proceeds from a shrub community to a forest community, the shrub community modifies its environment, eventually making it
 - (1) more favorable for itself and less favorable for the forest community
 - (2) more favorable for itself and more favorable for the forest community
 - (3) less favorable for itself and more favorable for the forest community
 - (4) less favorable for itself and less favorable for the forest community

24 The diagram below represents a series of events in the development of a bird.

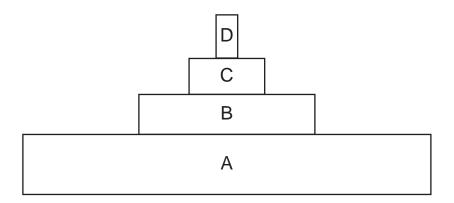


Which series of terms best represents the sequence of processes shown?

- (1) meiosis \rightarrow growth \rightarrow differentiation
- (3) mitosis \rightarrow meiosis \rightarrow differentiation
- (2) meiosis \rightarrow differentiation \rightarrow growth
- (4) mitosis \rightarrow differentiation \rightarrow growth
- 25 Bacteria that are removed from the human intestine are genetically engineered to feed on organic pollutants in the environment and convert them into harmless inorganic compounds. Which row in the table below best represents the most likely negative and positive effects of this technology on the ecosystem?

Row	Negative Effect	Positive Effect
(1)	Inorganic compounds interfere with cycles in the environment.	Human bacteria are added to the environment.
(2)	Engineered bacteria may out-compete native bacteria.	The organic pollutants are removed.
(3)	Only some of the pollutants are removed.	Bacteria will make more organic pollutants.
(4)	The bacteria will cause diseases in humans.	The inorganic compounds are buried in the soil.

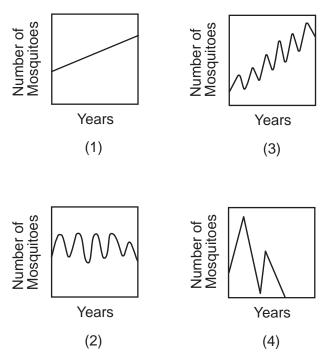
26 An energy pyramid is represented below.



How much energy would be available to the organisms in level C?

- (1) all of the energy in level A, plus the energy in level B
- (2) all of the energy in level A, minus the energy in level B
- (3) a percentage of the energy contained in level B
- (4) a percentage of the energy synthesized in level B and level D

27 Which graph illustrates changes that indicate a state of dynamic equilibrium in a mosquito population?



- 28 Which condition is necessary for enzymes and hormones to function properly in the human body?
 - (1) These chemicals must have a specific shape.
 - (2) These chemicals must be able to replicate.
 - (3) Body temperature must be above 40° C.
 - (4) Body pH must be above 10.

- 29 Four environmental factors are listed below.
 - A. energy B. water C. oxygen D. minerals

Which factors limit environmental carrying capacity in a land ecosystem?

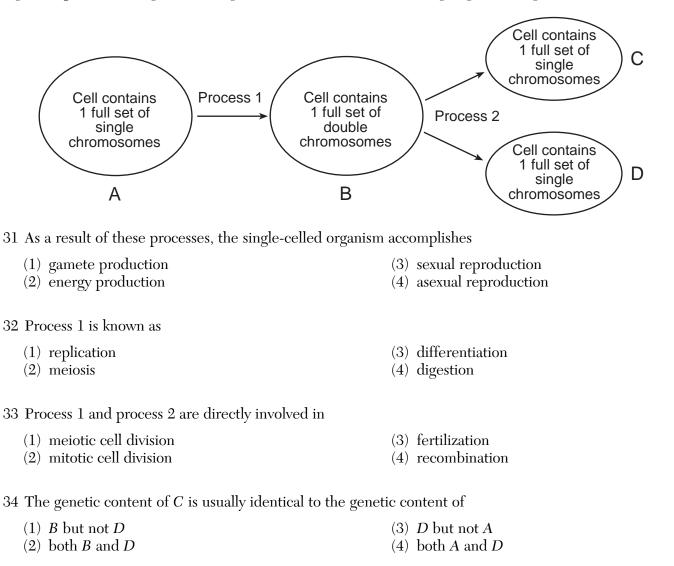
- (1) *A*, only
 (2) *B*, *C*, and *D*, only
 (3) *A*, *C*, and *D*, only
 (4) *A*, *B*, *C*, and *D*
- 30 Which human activity would have the *least* negative impact on the quality of the environment?
 - (1) adding animal wastes to rivers
 - (2) cutting down tropical rain forests for plywood
 - (3) using species-specific sex attractants to trap and kill insect pests
 - (4) releasing chemicals into the groundwater

Part B-1

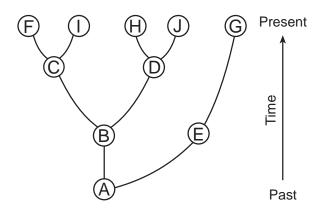
Answer all questions in this part. [10]

Directions (31–40): For *each* statement or question, write on the separate answer sheet the *number* of the word or expression that best completes the statement or answers the question.

Base your answers to questions 31 through 34 on the diagram below and on your knowledge of biology. The diagram represents a single-celled organism, such as an ameba, undergoing the changes shown.



Base your answers to questions 35 through 37 on the diagram below that shows some evolutionary pathways. Each letter represents a different species.



35 Which two organisms are most closely related?

- (1) F and I (3) A and G
- (2) F and H (4) G and J

36 The most recent ancestor of organisms D and F is

(1) A	(3)	С
(2) B	(4) (4)	I

37 If A represents a simple multicellular heterotrophic organism, B would most likely represent

- (1) a single-celled photosynthetic organism
- (2) an autotrophic mammal
- (3) a complex multicellular virus
- (4) another type of simple multicellular heterotroph
- 38 A scientist studied iguanas inhabiting a chain of small ocean islands. He discovered two species that live in different habitats and display different behaviors. His observations are listed in the table below.

Observations of Two Species of Iguanas

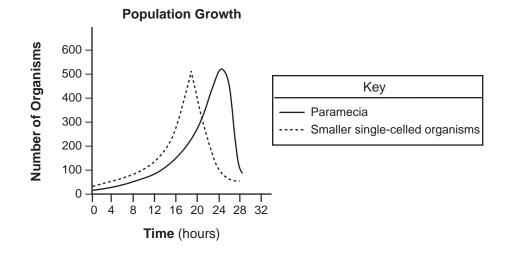
Species A	Species B
spends most of its time in the ocean	spends most of its time on land
is rarely found more than 10 meters from shore	is found many meters inland from shore
eats algae	eats cactus and other land plants

Which statement best describes these two species of iguanas?

- (1) Both species evolved through the process of ecological succession.
- (2) Each species occupies a different niche.
- (3) The two species can interbreed.
- (4) Species *A* is a scavenger and species *B* is a carnivore.

Base your answers to questions 39 and 40 on the information and graph below and on your knowledge of biology.

A population of paramecia (single-celled aquatic organisms) was grown in a 200-mL beaker of water containing some smaller single-celled organisms. Population growth of the organisms for 28 hours is shown in the graph below.



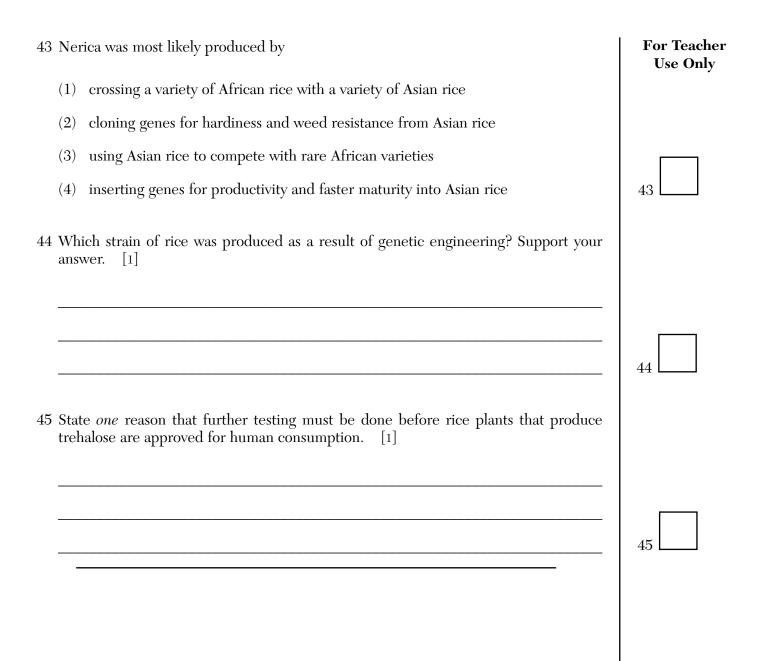
- 39 Which factor most likely accounts for the change in the paramecium population from 8 to 20 hours?
 - (1) an increase in the nitrogen content of water
 - (2) an increase in wastes produced
 - (3) an increase in available food
 - (4) an increase in water pH
- 40 One likely explanation for the change in the paramecium population from 26 hours to 28 hours is that the
 - (1) carrying capacity of the beaker was exceeded
 - (2) rate of reproduction increased
 - (3) time allowed for growth was not sufficient
 - (4) oxygen level was too high

Part B-2

Answer all questions in this part. [15]

Directions (41–55): For those questions that are followed by four choices, circle the *number* of the choice that best completes the statement or answers the question. For all other questions in this part, follow the directions given in the questions and record your answers in the spaces provided.

Base your answers to questions 41 through 45 on the passage below and on your knowl- edge of biology.	For Teacher Use Only
Better Rice	
The production of new types of food crops will help raise the quan- tity of food grown by farmers. Research papers released by the National Academy of Sciences announced the development of two new superior varieties of rice—one produced by selective breeding and the other by biotechnology. One variety of rice, called Nerica (New Rice for Africa), is already helping farmers in Africa. Nerica combines the hardiness and weed resistance of rare African rice varieties with the productivity and faster maturity of common Asian varieties. Another variety, called Stress-Tolerant Rice, was produced by insert- ing a pair of bacterial genes into rice plants for the production of trehalose (a sugar). Trehalose helps plants maintain healthy cell membranes, proteins, and enzymes during environmental stress. The resulting plants survive drought, low temperatures, salty soils, and other stresses better than standard rice varieties.	
41 Why is the production of new varieties of food crops necessary?	
(1) Essential food crops are rapidly becoming extinct.	
(2) Technology for producing fresh water for agriculture has improved.	
(3) Burning fossil fuels has decreased agricultural areas.	
(4) World population continues to increase.	41
42 Which substance from bacteria was most likely inserted into rice plants in the devel- opment of the trehalose-producing rice?	
(1) sugar	
(2) enzymes	
(3) DNA	
(4) trehalose	42



Base your answers to questions 46 through 49 on the information and data table below and on your knowledge of biology.

A number of bean seeds planted at the same time produced plants that were later divided into two groups, A and B. Each plant in group A was treated with the same concentration of gibberellic acid (a plant hormone). The plants in group B were not treated with gibberellic acid. All other growth conditions were kept constant. The height of each plant was measured on 5 consecutive days, and the average height of each group was recorded in the data table below.

Data Table	
Average Plant Heig	J

	Average Plant Height (cm)				
Day 1 Day 2 Day 3 Day 4 D					
Group A	5	7	10	13	15
Group B	5	6	6.5	7	7.5

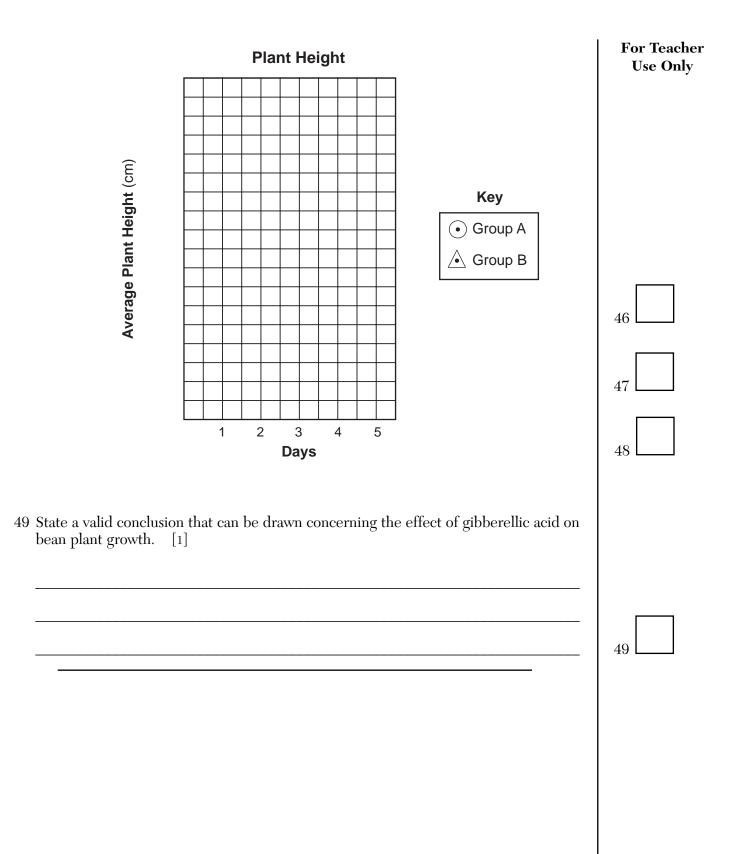
Directions (46–48): Using the information in the data table, construct a line graph on the grid on the next page, following the directions below.

- 46 Mark an appropriate scale on the axis labeled "Average Plant Height (cm)." [1]
- 47 Plot the data for the average height of the plants in group A. Surround each point with a small circle and connect the points. [1]

Example:

48 Plot the data for the average height of the plants in group B. Surround each point with a small triangle and connect the points. [1]

Example:



Base your answers to questions 50 through 55 on the data table below and on your knowledge of biology. The table contains information about glucose production in a species of plant that lives in the water of a salt marsh.

Temperature (°C)	Glucose Production (mg/hr)
10	5
20	10
30	15
40	5

- 50 Which terms describe temperature in this investigation?
 - (1) abiotic factor and independent variable
 - (2) abiotic factor and dependent variable
 - (3) biotic factor and independent variable
 - (4) biotic factor and dependent variable
- 51 What evidence from the data table shows that a salt-marsh plant is sensitive to its environment? [1]

- 52 At which temperature would the plants most likely use the greatest amount of carbon dioxide?
 - (1) $10^{\circ}C$
 - $(2) 20^{\circ}C$
 - (3) $30^{\circ}C$
 - (4) $40^{\circ}C$

For Teacher Use Only

52

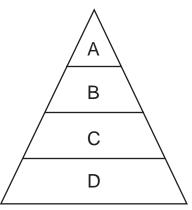
50

51



- (1) twice the amount of oxygen produced at $20^{\circ}C$
- (2) the same amount of oxygen produced at $40^{\circ}C$
- (3) the most oxygen produced at any temperature
- (4) more oxygen than is produced at 30°C
- 54 State *one* possible reason for the change in glucose production when the temperature was increased from 30° C to 40° C. [1]

55 Which level of the energy pyramid below would contain the plant species of this salt marsh?



- $(1) \quad A$
- (2) *B*
- (3) *C*
- $(4) \quad D$





54	

55

Part C

Answer all questions in this part. [17]

Directions (56–59): Record your answers in the spaces provided in this examination booklet.

 56 A scientist wants to determine the best conditions for hatching brine shrimp eggs. In a laboratory, brine shrimp hatch at room temperature in glass containers of salt water. The concentration of salt in the water is known to affect how many brine shrimp eggs will hatch. Design an experiment to determine which of three saltwater concentrations (2%, 4%, or 6%) is best for hatching brine shrimp eggs. In your experimental design, be sure to: state how many containers to use in the experiment, and describe what would be added to each container in addition to the eggs [1] state <i>two</i> factors that must be kept constant in all the containers [1] state one way to organize the data so that they will be easy to analyze [1] describe a result that would indicate the best salt solution for hatching brine shrimp eggs [1] 	For Teacher Use Only
	56

57 Not all diseases are caused by pathogenic organisms. Other factors, such as inheritance, poor nutrition, and toxic substances, may also cause disease.	For Teacher Use Only
Describe a disease or disorder that can occur as a result of one of these other factors. Your answer must include at least:	
 the name of the disease [1] one specific factor that causes this disease [1] one major effect of this disease on the body, other than death [1] one way this disease can be prevented, treated, or cured [1] 	
	57

58	Describe how <i>two</i> of the cell structures listed below interact to help maintain a bal- anced internal environment in a cell. mitochondrion ribosome	For Teacher Use Only
	cell membrane nucleus vacuole	
	In your answer be sure to:	
	 select <i>two</i> of these structures, write their names, and state <i>one</i> function of each [2] describe how each structure you selected contributes to the functioning of the other [2] 	
		58

59	Currently, Americans rely heavily on the burning of fossil fuels as sources of energy. As a result of increased demand for energy sources, there is a continuing effort to find alternatives to burning fossil fuels.	For Teacher Use Only
	Discuss fossil fuels and alternative energy sources. In your answer be sure to:	
	 state one disadvantage of burning fossil fuels for energy [1] identify one energy source that is an alternative to using fossil fuels [1] state one advantage of using this alternative energy source [1] state one disadvantage of using this alternative energy source [1] 	
		59

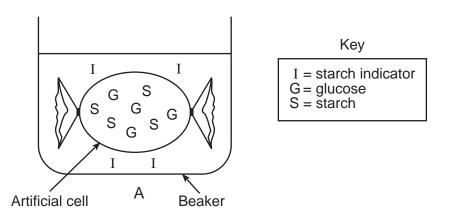
[19]

Part D

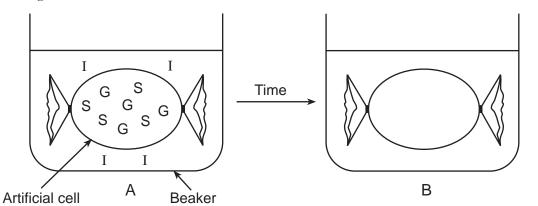
Answer all questions in this part. [13]

Directions (60–69): For those questions that are followed by four choices, circle the *number* of the choice that best completes the statement or answers the question. For all other questions in this part, follow the directions given in the questions and record your answers in the spaces provided.

Base your answers to questions 60 and 61 on the information and diagram below and on your knowledge of biology. The diagram illustrates an investigation carried out in a laboratory activity on diffusion. The beaker and the artificial cell also contain water.



60 Predict what would happen over time by showing the location of molecules *I*, *G*, and *S* in diagram *B* below. [3]



61 State what is observed when there is a positive test for starch using the starch indicator. [1]

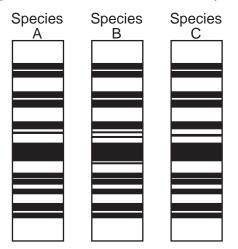
For Teacher Use Only

61

60

Base your answers to questions 62 through 64 on the information and diagram below and on your knowledge of biology.

The DNA of three different species of birds was analyzed to help determine if there is an evolutionary relationship between these species. The diagram shows the results of this analysis.



- 62 Identify the technique normally used to separate the DNA fragments to produce the patterns shown in the diagram. [1]
- 63 The chart below contains amino acid sequences for part of a protein that is found in the feathers on each of these three species of birds.

Species	Amino Acid Sequence
Α	Arg-Leu-Glu-Gly-His-His-Pro-Lys-Arg
В	Arg-Gly-Glu-Gly-His-His-Pro-Lys-Arg
С	Arg-Leu-Glu-Gly-His-His-Pro-Lys-Arg

State *one* way this data supports the inference that these three bird species may be closely related. [1]

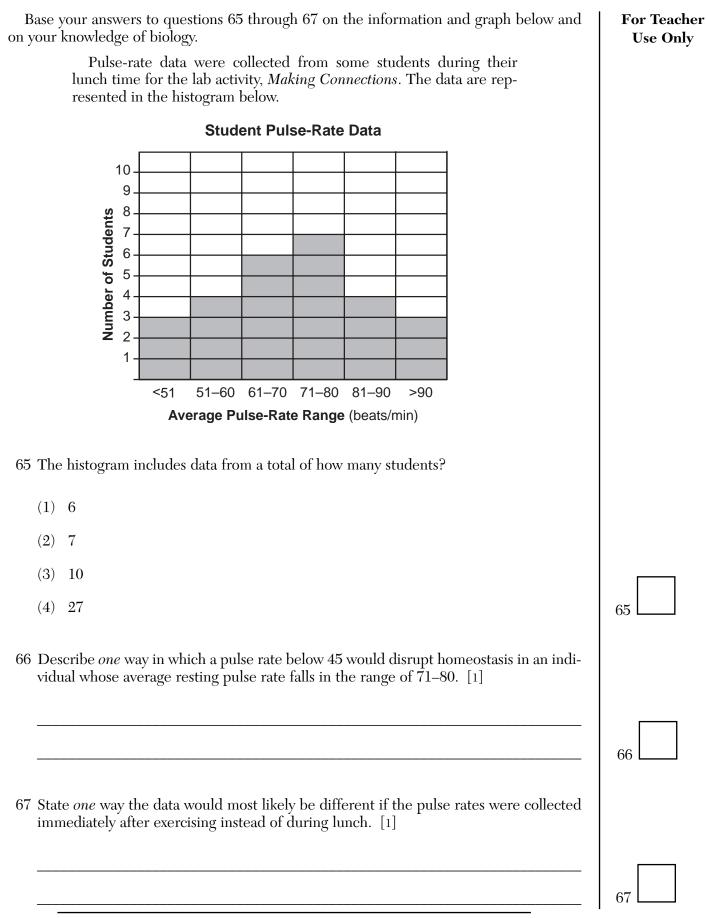
64 State *one* type of additional information that could be used to determine if these three species are closely related. [1]



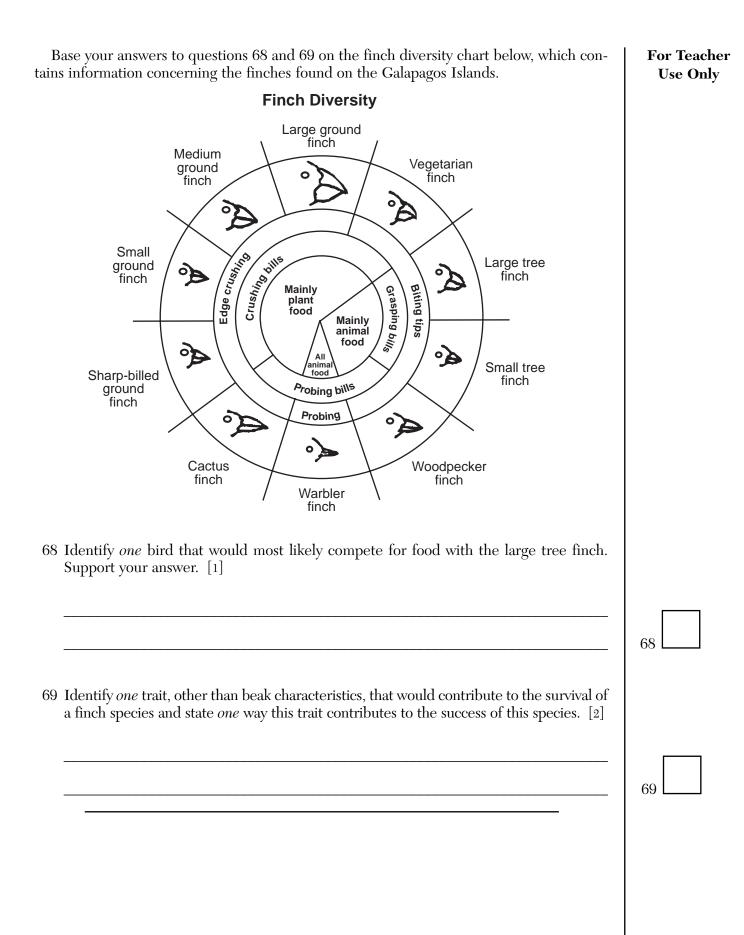
63

64

62



Living Environment-Aug. '06



The University of the State of New York			Maximum	Student's
REGENTS HIGH SCHOOL EXAMINATION	Part	Score 30	Score	
LIVING ENVIRONMENT		A B-1	<u> </u>	
W b b b b b b b b b b	.1	B-2	15	
Wednesday, August 16, 2006 — 12:30 to 3:30 p.m., o	nly	$\frac{z}{c}$	17	
ANSWER SHEET		D	13	
Student Sex: \Box Ma		Total Raw S	core	
Teacher		(maximum f Final Score	Raw Score: 85)	
School Grade		(from conve	rsion chart)	
		Raters' Initi	als	
		Rater 1	Rater 2	• • • • • • • • • •
Record your answers to Part A and Pa	rt B–1	on this answe	er sheet.	
Part A			Part B–1	
1		31	. 36	
2		32	. 37	
3 13 23		33	. 38	
4 14 24		34	. 39	
$5 \dots 15 \dots 25 \dots$		35	. 40	
6 16			Part B–1 S	core
7 17 27				
8				-
9				
10				
Part A Score				

The declaration below must be signed when you have completed the examination.

I do hereby affirm, at the close of this examination, that I had no unlawful knowledge of the questions or answers prior to the examination and that I have neither given nor received assistance in answering any of the questions during the examination.

Tear Here

FOR TEACHERS ONLY

The University of the State of New York REGENTS HIGH SCHOOL EXAMINATION

LIVING ENVIRONMENT

Wednesday, August 16, 2006 — 12:30 to 3:30 p.m., only

SCORING KEY AND RATING GUIDE

Directions to the Teacher:

LE

Refer to the directions on page 3 before rating student papers.

Updated information regarding the rating of this examination may be posted on the New York State Education Department's web site during the rating period. Check this web site <u>http://www.emsc.nysed.gov/osa/</u> and select the link "Examination Scoring Information" for any recently posted information regarding this examination. This site should be checked before the rating process for this examination begins and several times throughout the Regents examination period.

	Part A	Part B–1
1 4	11 3 21 2	31 4 36 2
2 1	12 2 22 1	321374
3 .2	13 3 23 3	33 2 2
4 3	14 1 24 4	34 4 39 3
5 .2	15 4 25 2	351401
6 1	$16 \dots 12 \dots 26 \dots 3.\dots$	
7 2	$17 \dots .2 \dots 27 \dots .27 \dots .2$	
8 3	18 4 28 1	
9 .2	19 4 29 4	
10 4	20 3 30 3	

Part A and Part B–1 Allow 1 credit for each correct response.

Follow the procedures below for scoring student answer papers for the Regents Examination in Living Environment. Additional information about scoring is provided in the publication *Information Booklet for Scoring Regents Examinations in the Sciences*.

Use only *red* ink or *red* pencil in rating Regents papers. Do not attempt to *correct* the student's work by making insertions or changes of any kind.

Allow 1 credit for each correct response for multiple-choice questions.

On the detachable answer sheet for Part A and Part B-1, indicate by means of a checkmark each incorrect or omitted answer to multiple-choice questions. In the box provided in the upper right corner of the answer sheet, record the number of questions the student answered correctly for each of these parts.

At least two science teachers must participate in the scoring of the Part B–2, Part C, and Part D open-ended questions on a student's paper. Each of these teachers should be responsible for scoring a selected number of the open-ended questions on each answer paper. No one teacher is to score all the open-ended questions on a student's answer paper.

Students' responses must be scored strictly according to the Scoring Key and Rating Guide. For open-ended questions, credit may be allowed for responses other than those given in the rating guide if the response is a scientifically accurate answer to the question and demonstrates adequate knowledge as indicated by the examples in the rating guide. In the student's examination booklet, record the number of credits earned for each answer in the box printed to the right of the answer lines or spaces for that question.

Fractional credit is *not* allowed. Only whole-number credit may be given for a response. If the student gives more than one answer to a question, only the first answer should be rated. Units need not be given when the wording of the questions allows such omissions.

Raters should enter the scores earned for Part A, Part B–1, Part B–2, Part C, and Part D on the appropriate lines in the box printed on the answer sheet and should add these 5 scores and enter the total in the box labeled "Total Raw Score." Then the student's raw score should be converted to a scaled score by using the conversion chart that will be posted on the Department's web site <u>http://www.emsc.nysed.gov/osa/</u> on Wednesday, August 16, 2006. The student's scaled score should be entered in the box labeled "Final Score" on the student's answer sheet. The scaled score is the student's final examination score.

All student answer papers that receive a scaled score of 60 through 64 **must** be scored a second time. For the second scoring, a different committee of teachers may score the student's paper or the original committee may score the paper, except that no teacher may score the same open-ended questions that he/she scored in the first rating of the paper. The school principal is responsible for assuring that the student's final examination score is based on a fair, accurate, and reliable scoring of the student's answer paper.

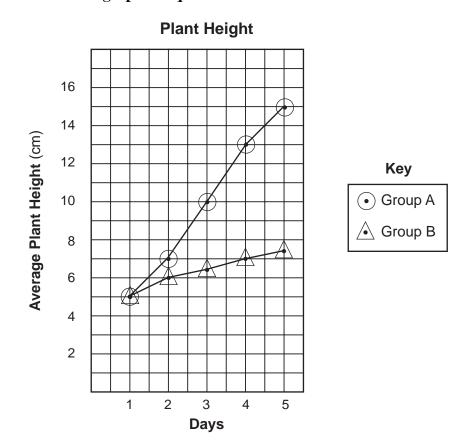
Because scaled scores corresponding to raw scores in the conversion chart may change from one examination to another, it is crucial that for each administration, the conversion chart provided for that administration be used to determine the student's final score.

LIVING ENVIRONMENT – *continued*

Part B-2

- **41** 4
- **42** 3
- **43** 1
- **44** Allow 1 credit for stating which strain of rice was produced as a result of genetic engineering and supporting the answer. Acceptable responses include, but are not limited to:
 - Stress-Tolerant Rice: because it was made by inserting genes
 - Trehalose-Producing rice: because it contains genes from bacteria
 - Stress-Tolerant Rice: because bacterial genes for trehalose production were inserted into rice plants
- **45** Allow 1 credit for stating *one* reason that further testing must be done before rice plants that produce trehalose are approved for human consumption. Acceptable responses include, but are not limited to:
 - to see if it is safe
 - to see if it has nutritional value

- 46 Allow 1 credit for marking an appropriate scale on the axis labeled "Average Plant Height (cm)."
- **47** Allow 1 credit for plotting the data for the average height of the plants in group *A*, surrounding each point with a small circle, and connecting the points.
- **48** Allow 1 credit for plotting the data for the average height of the plants in group B, surrounding each point with a small triangle, and connecting the points.



Example of a 3-credit graph for questions 46-48:

Note: Do *not* allow credit for plotting points that are not in the data table, e.g., (0,0). Do *not* deduct more than 1 credit for plotting points that are not in the data table.

49 Allow 1 credit for stating *one* valid conclusion that can be drawn concerning the effect of gibberellic acid on bean plant growth. Acceptable responses include, but are not limited to:

— Bean plants given gibberellic acid grew taller *or* faster than those that were not.

50 1

51 Allow 1 credit for providing evidence from the data table showing that a salt marsh plant is sensitive to its environment. Acceptable responses include, but are not limited to:

— The amount of glucose produced varies as the environmental temperature changes.

52 3

53 2

- **54** Allow 1 credit for stating *one* possible reason for the change in glucose production when the temperature was increased from 30°C to 40°C. Acceptable responses include, but are not limited to:
 - The enzymes responsible for the process are less effective above 30°C.
 - Chemical reactions are affected by temperature.
 - The enzymes are altered (or destroyed) by heat.

55 4

Part C

- **56** Allow a maximum of 5 credits for designing an experiment to determine which of three saltwater concentrations (2%, 4%, or 6%) is best for hatching brine shrimp eggs, allocated as follows:
 - Allow 1 credit for stating how many containers to use in the experiment, and describing what would be added to each container in addition to the eggs. Acceptable responses include, but are not limited to
 - Three containers, each with a different salt concentration (2%, 4%, and 6%), should be used.
 - four containers, one with water, the other three with different salt concentrations (2%, 4%, and 6%)
 - four containers, a control and the others with 2%, 4%, and 6% salt solution
 - Allow 1 credit for stating *two* factors that must be kept constant in all the containers. Acceptable responses include, but are not limited to:
 - temperature of the water
 - number of eggs per container
 - salt-water level or volume
 - size of container
 - amount of time
 - Allow 1 credit for stating what data must be collected during this experiment. Acceptable responses include, but are not limited to:
 - how many eggs hatch in each salt concentration
 - Allow 1 credit for stating *one* way to organize the data so that they will be easy to analyze. Acceptable responses include, but are not limited to:
 - arrange the data in a data table or a spreadsheet
 - graph the data
 - Allow 1 credit for describing a result that would indicate the best salt solution for hatching brine shrimp eggs. Acceptable responses include, but are not limited to:
 - The solution that has the most eggs hatch is the best one to use.

- **57** Allow a maximum of 4 credits for describing a disease or disorder that can occur as a result of a factor other than a pathogenic organism, allocated as follows:
 - Allow 1 credit for the name of the disease or disorder.
 - Allow 1 credit for *one* specific factor that causes this disease or disorder.
 - Allow 1 credit for *one* major effect of this disease or disorder on the body, other than death.
 - Allow 1 credit for *one* way this disease or disorder can be prevented, treated, or cured.

Examples of 4-credit responses:

PKU is a disorder that can result in damage to the brain. It is caused by inheritance of a mutation. Children with PKU will be developmentally delayed. If a specific amino acid is removed from the child's diet, the symptoms will not occur.

or

Diabetes is a disease that can result from an inability to produce enough insulin. The level of glucose in the blood and urine will be high. This may lead to blindness or kidney problems. Frequent urination and thirst are major symptoms. Insulin injections can be used to regulate blood sugar levels.

- **Note:** If a disease caused by a pathogenic organism is chosen, a maximum of 3 credits may be allowed if the other three bullets are addressed correctly for the disease chosen.
- **58** Allow a maximum of 4 credits for describing how *two* cell structures interact to help maintain a balanced internal environment in a cell, allocated as follows:
 - Allow a maximum of 2 credits, 1 credit for each correct function of the *two* structures selected. Acceptable responses include, but are not limited to:
 - mitochondrion—release of energy from nutrients
 - ribosome—protein synthesis
 - cell membrane—regulates movement of materials into and out of the cell
 - nucleus—regulates cell functions *or* carries the genetic code
 - vacuole—storage
 - Allow a maximum of 2 credits, 1 credit for describing how each of the *two* structures selected contributes to the functioning of the other. Acceptable responses include, but are not limited to:
 - The nucleus contains the code for the enzymes that function in the mitochondrion. The mitochondrion provides energy that is needed by the nucleus.

- **59** Allow a maximum of 4 credits for discussing fossil fuels and alternative energy sources, allocated as follows:
 - Allow 1 credit for stating *one* disadvantage of burning fossil fuels for energy. Acceptable responses include, but are not limited to:
 - They pollute the atmosphere.
 - They lead to acid rain.
 - They lead to global warming.
 - Fossil fuels are a limited resource.
 - Allow 1 credit for identifying *one* energy source that is an alternative to using fossil fuels. Acceptable responses include, but are not limited to:
 - solar energy
 - windmills
 - water power
 - nuclear fuels
 - Allow 1 credit for stating *one* advantage of using the alternative energy source identified. Acceptable responses include, but are not limited to:
 - does not pollute the environment (solar energy)
 - is renewable (water power)
 - Fossil fuels are not burned. (nuclear)
 - Allow 1 credit for stating *one* disadvantage of using the alternative energy source identified. Acceptable responses include, but are not limited to:
 - Windmills are very noisy.
 - Dams built for water power destroy habitats.
 - Nuclear fuels produce dangerous wastes.
 - high cost of changing technology
 - Sufficient solar, wind, or water is not available worldwide.

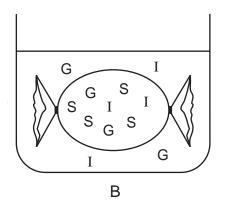
LIVING ENVIRONMENT – continued

Part D

60 Allow a maximum of 3 credits, allocated as follows:

- Allow 1 credit for showing *Is* both inside and outside of the artificial cell.
- Allow 1 credit for showing Gs both inside and outside of the artificial cell.
- Allow 1 credit for showing all the Ss inside of the artificial cell.

Example of a 3-credit response:



- **61** Allow 1 credit for stating what is observed when there is a positive test for starch using the starch indicator. Acceptable responses include, but are not limited to:
 - a color change
 - The color changes from amber to blue black.
- 62 Allow 1 credit for identifying the technique normally used to separate the DNA fragments to produce the patterns shown in the diagram. Acceptable responses include but are not limited to:
 - electrophoresis
 - gel electrophoresis
- **63** Allow 1 credit for stating *one* way the data supports the inference that the three bird species may be closely related. Acceptable responses include, but are not limited to:
 - Since they have similar amino acid sequences, they may be closely related.
 - Since they have amino acid sequences that are very much alike, the species have similar DNA.

- **64** Allow 1 credit for stating *one* type of additional information that could be used to determine if these three species are closely related. Acceptable responses include but are not limited to:
 - comparing embryos
 - cytology
 - comparing fossils
 - comparing bone structures
 - additional sequence studies

65 4

- 66 Allow 1 credit for describing *one* way in which a pulse rate below 45 would disrupt homeostasis in an individual whose average resting pulse rate falls in the range of 71–80. Acceptable responses include, but are not limited to:
 - Circulation of blood would be reduced.
 - Oxygen (O_2) delivery would be reduced.
 - Cells could not release enough energy.
 - unable to regulate body temperature
- **67** Allow 1 credit for stating *one* way the data would most likely be different if the pulse rates were collected immediately after exercising instead of during lunch. Acceptable responses include, but are not limited to:
 - The average pulse rates would be higher.
 - Increased activity causes an increase in pulse rate.
- **68** Allow 1 credit for identifying *one* bird that would most likely compete for food with the large tree finch and supporting the answer. Acceptable responses include, but are not limited to:
 - Woodpecker finch: they use the same food resources
 - Small tree finch: both eat mainly animal food
- **69** Allow a maximum of 2 credits, 1 credit for identifying *one* trait, other than beak characteristics, that would contribute to the survival of a finch species and 1 credit for stating *one* way this trait contributes to the success of this species.

Examples of 2-credit responses:

- Faster *or* more aggressive birds get to seeds faster.
- Larger *or* stronger birds compete successfully.
- Coordination helps an individual avoid predators.

The Chart for Determining the Final Examination Score for the August 2006 Regents Examination in Living Environment will be posted on the Department's web site <u>http://www.emsc.nysed.gov/osa/</u> on Wednesday, August 16, 2006. Conversion charts provided for previous administrations of the Regents Examination in Living Environment must NOT be used to determine students' final scores for this administration.

Submitting Teacher Evaluations of the Test to the Department

Suggestions and feedback from teachers provide an important contribution to the test development process. The Department provides an online evaluation form for State assessments. It contains spaces for teachers to respond to several specific questions and to make suggestions. Instructions for completing the evaluation form are as follows:

- 1. Go to www.emsc.nysed.gov/osa/exameval/.
- 2. Select the test title.
- 3. Complete the required demographic fields.
- 4. Complete each evaluation question and provide comments in the space provided.
- 5. Click the SUBMIT button at the bottom of the page to submit the completed form.

Map to Core Curriculum

August 2006 Living Environment

	Question Numbers					
Standards	Part A 1–30	Part B-1 31-40	Part B–2 41–55	Part C 56–59		
Standard 1 — Analysis, Inquiry and Design						
Key Idea 1						
Key Idea 2				56		
Key Idea 3		39	46,47,48,49,51			
Appendix A (Laboratory Checklist)						
Standard 4						
Key Idea 1	1,4,5,6,19,27		50	58		
Key Idea 2	2,7,8	34	42,43,44			
Key Idea 3	9,11,12,13	35,36,37				
Key Idea 4	10,15,16,17,24	31,32,33				
Key Idea 5	3,18,20,21,28		52,53,54	57		
Key Idea 6	14,22,23,26,29	38,40	55			
Key Idea 7	25,30		41,45	59		

Part D 60–69			
Lab 1	62,63,64		
Lab 2	65,66,67		
Lab 3	68,69		
Lab 5	60,61		



Regents Examination in Living Environment August 2006

Chart for Converting Total Test Raw Scores to Final Examination Scores (Scaled Scores)

Raw Score	Scaled Score	Raw Score	Scaled Score	Raw Score	Scaled Score
85	100	56	77	27	52
84	98	55	76	26	50
83	97	54	75	25	49
82	96	53	75	24	48
81	95	52	74	23	47
80	95	51	73	22	46
79	94	50	72	21	44
78	93	49	72	20	43
77	92	48	71	19	41
76	91	47	70	18	40
75	90	46	69	17	38
74	90	45	69	16	37
73	89	44	68	15	35
72	88	43	67	14	33
71	87	42	66	13	31
70	87	41	65	12	29
69	86	40	64	11	27
68	85	39	63	10	25
67	84	38	63	9	23
66	84	37	62	8	21
65	83	36	61	7	19
64	82	35	60	6	16
63	81	34	59	5	14
62	81	33	58	4	11
61	80	32	57	3	9
60	79	31	56	2	6
59	79	30	55	1	3
58	78	29	54	0	0
57	77	28	53		

To determine the student's final examination score, find the student's total test raw score in the column labeled "Raw Score" and then locate the scaled score that corresponds to that raw score. The scaled score is the student's final examination score. Enter this score in the space labeled "Final Score" on the student's answer sheet.

All student answer papers that receive a scaled score of 60 through 64 **must** be scored a second time. For the second scoring, a different committee of teachers may score the student's paper or the original committee may score the paper, except that no teacher may score the same open-ended questions that he/she scored in the first rating of the paper. The school principal is responsible for assuring that the student's final examination score is based on a fair, accurate and reliable scoring of the student's answer paper.

Because scaled scores corresponding to raw scores in the conversion chart change from one examination to another, it is crucial that for each administration, the conversion chart provided for that administration be used to determine the student's final score. The chart above is usable only for this administration of the Living Environment Examination.