GEOMETRY

The University of the State of New York **REGENTS HIGH SCHOOL EXAMINATION**

GEOMETRY

Thursday, August 17, 2017 — 12:30 to 3:30 p.m., only

Student Name: Mr. Sibol TMAP

School Name:

The possession or use of any communications device is strictly prohibited when taking this examination. If you have or use any communications device, no matter how briefly, your examination will be invalidated and no score will be calculated for you.

Print your name and the name of your school on the lines above.

A separate answer sheet for **Part I** has been provided to you. Follow the instructions from the proctor for completing the student information on your answer sheet.

This examination has four parts, with a total of 36 questions. You must answer all questions in this examination. Record your answers to the Part I multiple-choice questions on the separate answer sheet. Write your answers to the questions in **Parts II**, **III**, and **IV** directly in this booklet. All work should be written in pen, except for graphs and drawings, which should be done in pencil. Clearly indicate the necessary steps, including appropriate formula substitutions, diagrams, graphs, charts, etc. Utilize the information provided for each question to determine your answer. Note that diagrams are not necessarily drawn to scale.

The formulas that you may need to answer some questions in this examination are found at the end of the examination. This sheet is perforated so you may remove it from this booklet.

Scrap paper is not permitted for any part of this examination, but you may use the blank spaces in this booklet as scrap paper. A perforated sheet of scrap graph paper is provided at the end of this booklet for any question for which graphing may be helpful but is not required. You may remove this sheet from this booklet. Any work done on this sheet of scrap graph paper will *not* be scored.

When you have completed the examination, you must sign the statement printed at the end of the answer sheet, indicating that you had no unlawful knowledge of the questions or answers prior to the examination and that you have neither given nor received assistance in answering any of the questions during the examination. Your answer sheet cannot be accepted if you fail to sign this declaration.

Notice...

A graphing calculator, a straightedge (ruler), and a compass must be available for you to use while taking this examination.

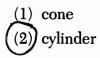
DO NOT OPEN THIS EXAMINATION BOOKLET UNTIL THE SIGNAL IS GIVEN. GEOMETRY

Part I

Answer all 24 questions in this part. Each correct answer will receive 2 credits. No partial credit will be allowed. Utilize the information provided for each question to determine your answer. Note that diagrams are not necessarily drawn to scale. For each statement or question, choose the word or expression that, of those given, best completes the statement or answers the question. Record your answers on your separate answer sheet. [48]

1 A two-dimensional cross section is taken of a three-dimensional object. If this cross section is a triangle, what can *not* be the three-dimensional object?

Use this space for computations.



(3) pyramid

(4) rectangular prism

2 The image of $\triangle DEF$ is $\triangle D'E'F'$. Under which transformation will

(1) a reflection through the origin

the triangles *not* be congruent?

(2) a reflection over the line y = x

(3) a dilation with a scale factor of 1 centered at (2,3)

(4) a dilation with a scale factor of $\frac{3}{2}$ centered at the origin

Dilations do not preserve distance

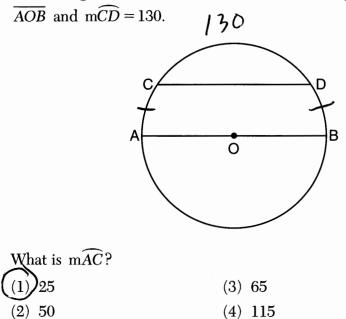
3 The vertices of square RSTV have coordinates R(-1,5), S(-3,1), T(-7,3), and V(-5,7). What is the perimeter of RSTV?

- (1) $\sqrt{20}$ (3) $4\sqrt{20}$
- (2) $\sqrt{40}$ (4) $4\sqrt{40}$

(3) $4\sqrt{20}$ (4) $4\sqrt{40}$ $4\sqrt{(-1--5)^2 + (5-1)^2}$

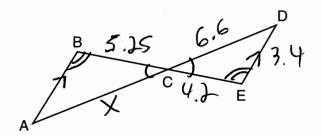
4 120

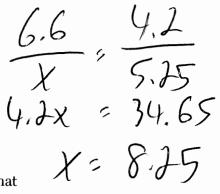
4 In the diagram below of circle O, chord \overline{CD} is parallel to diameter



180-120,25

5 In the diagram below, \overline{AD} intersects \overline{BE} at C, and $\overline{AB} \parallel \overline{DE}$.



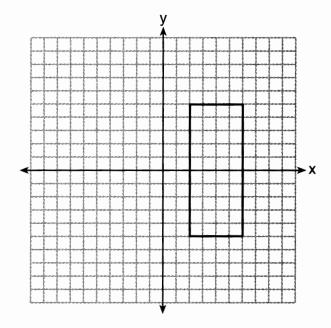


If CD = 6.6 cm, DE = 3.4 cm, CE = 4.2 cm, and BC = 5.25 cm, what is the length of \overline{AC} , to the *nearest hundredth of a centimeter*?

- $(1) \ 2.70 \qquad \qquad (3) \ 5.28$
- (2) 3.34 (4) 8.25

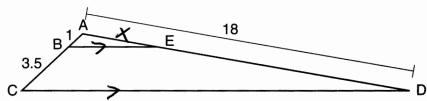
Use this space for computations.

6 As shown in the graph below, the quadrilateral is a rectangle.



Which transformation would not map the rectangle onto itself?

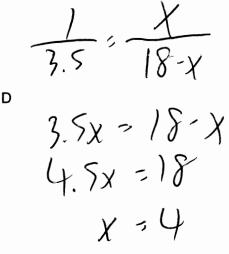
- (1) a reflection over the x-axis (2) a reflection over the line x = 4
 (3) a rotation of 180° about the origin
 (4) a rotation of 180° about the point (4,0) point of symmetry
- 7 In the diagram below, triangle ACD has points B and E on sides \overline{AC} and \overline{AD} , respectively, such that $\overline{BE} \parallel \overline{CD}$, AB = 1, BC = 3.5, and AD = 18.



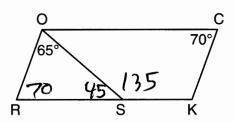
What is the length of \overline{AE} , to the *nearest tenth*?

(1) 14.0 (3)

(2) 5.1

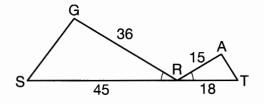


8 In the diagram below of parallelogram ROCK, $m \angle C$ is 70° and $m \angle ROS$ is 65°.



What is $m \angle KSO$?

- (1) 45° (2) 110° (3) 115° (4) 135°
- **9** In the diagram below, $\angle GRS \cong \angle ART$, GR = 36, SR = 45, AR = 15, and RT = 18.



Which triangle similarity statement is correct?

(1) $\triangle GRS \sim \triangle ART$ by AA. (3) $\triangle GRS \sim \triangle ART$ by SSS. (2) $\triangle GRS \sim \triangle ART$ by SAS. (4) $\triangle GRS$ is not similar to $\triangle ART$.

10 The line represented by the equation 4y = 3x + 7 is transformed by a dilation centered at the origin. Which linear equation could represent its image?

$$(1) 3x - 4y = 9 7/4 (3) 4x - 3y = 9 4/3 (2) 3x + 4y = 9 - 3/4 (4) 4x + 3y = 9 - 4/3$$

Use this space for computations.

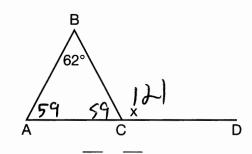
$$\frac{36}{45} = \frac{15}{18}$$



[OVER]

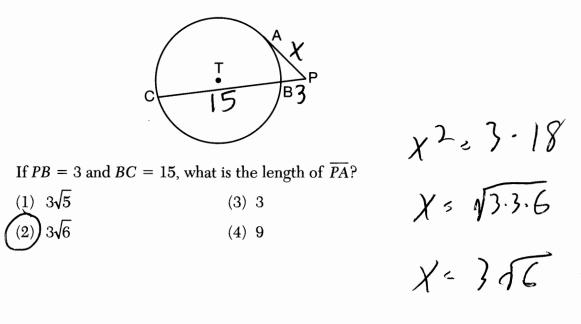
11 Given $\triangle ABC$ with $m \angle B = 62^{\circ}$ and side \overline{AC} extended to D, as shown below.

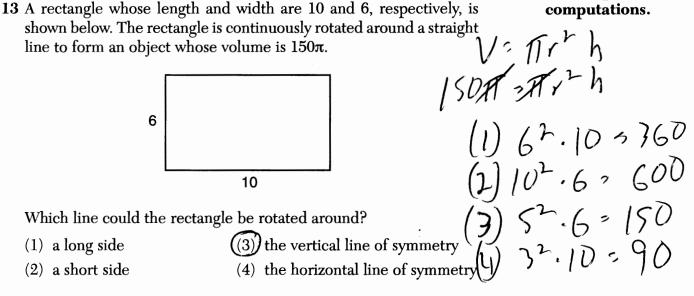
Use this space for computations.



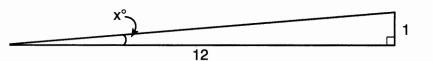
Which value of x makes $\overline{AB} \cong \overline{CB}$?

- (1) 59° (2) 62° (3) 118° (4) 121°
- 12 In the diagram shown below, \overline{PA} is tangent to circle T at A, and secant \overline{PBC} is drawn where point B is on circle T.





- 14 If ABCD is a parallelogram, which statement would prove that ABCD is a rhombus?
 - (1) $\angle ABC \cong \angle CDA$ (2) $\overline{AC} \cong \overline{BD}$ $\angle ov | A be$ (3) $\overline{AC} \perp \overline{BD}$ (4) $\overline{AB} \perp \overline{CD}$ $\mathcal{N}_{v} \uparrow \rho \sigma s \text{ ible}$
- 15 To build a handicapped-access ramp, the building code states that for every 1 inch of vertical rise in height, the ramp must extend out 12 inches horizontally, as shown in the diagram below.



tan x = 12 X ~ 4.76

What is the angle of inclination, x, of this ramp, to the *nearest* hundredth of a degree?

- (1) 4.76 (3) 85.22
- (2) 4.78 (4) 85.24

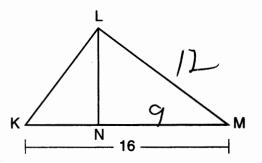
16 In the diagram below of $\triangle ABC$, D, E, and F are the midpoints of \overline{AB} , \overline{BC} , and \overline{CA} , respectively.

What is the ratio of the area of $\triangle CFE$ to the area of $\triangle CAB$?

В

LY

18 Kirstie is testing values that would make triangle KLM a right triangle when \overline{LN} is an altitude, and KM = 16, as shown below.



122 = 9.16 144 - 144

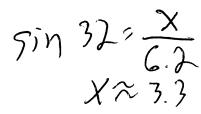
Which lengths would make triangle KLM a right triangle?

(1) LM = 13 and KN = 6 (3) KL = 11 and KN = 7(2) LM = 12 and NM = 9 (4) LN = 8 and NM = 10

Use this space for computations.

19 In right triangle ABC, $m \angle A = 32^\circ$, $m \angle B = 90^\circ$, and AC = 6.2 cm. What is the length of \overline{BC} , to the nearest tenth of a centimeter?

(1) 3.3 (3) 5.3 (2) 3.9 (4) 11.7



20 The 2010 U.S. Census populations and population densities are shown in the table below.

State	Population Density $\left(\frac{\text{people}}{\text{mi}^2}\right)$	Population in 2010
Florida	350.6	18,801,310
Illinois	231.1	12,830,632
New York	411.2	19,378,102
Pennsylvania	283.9	12,702,379

Area Pop/Pop Density 53,626 55,520 47,126 44,742

Based on the table above, which list has the states' areas, in square miles, in order from largest to smallest?

(1))Illinois, Florida, New York, Pennsylvania

(2) New York, Florida, Illinois, Pennsylvania

(3) New York, Florida, Pennsylvania, Illinois

(4) Pennsylvania, New York, Florida, Illinois

(2) 15

21 In a right triangle, $\sin (40 - x)^\circ = \cos (3x)^\circ$. What is the value of x? (1) 10 (3) 20 (3) 20(1) $40 - \chi + 3\chi = 90$ 2x=50 X-25

10 rides 22 A regular decagon is rotated n degrees about its center, carrying the decagon onto itself. The value of n could be

(1) 10° (2) 150°

360 - 36 10 Must be a multiple 06 36 [OVE [OVER]

Geometry - Aug. '17

[9]

Use this space for computations.

٩,

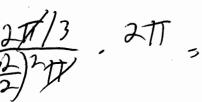
3

23 In a circle with a diameter of 32, the area of a sector is $\frac{512\pi}{3}$. The measure of the angle of the sector, in radians, is

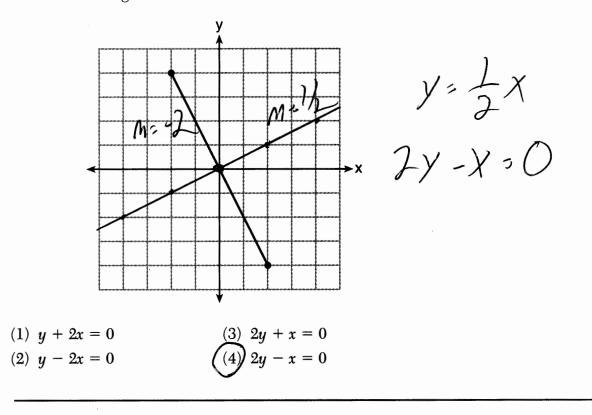
computations.



(3) $\frac{16\pi}{3}$ (4) $\frac{64\pi}{3}$

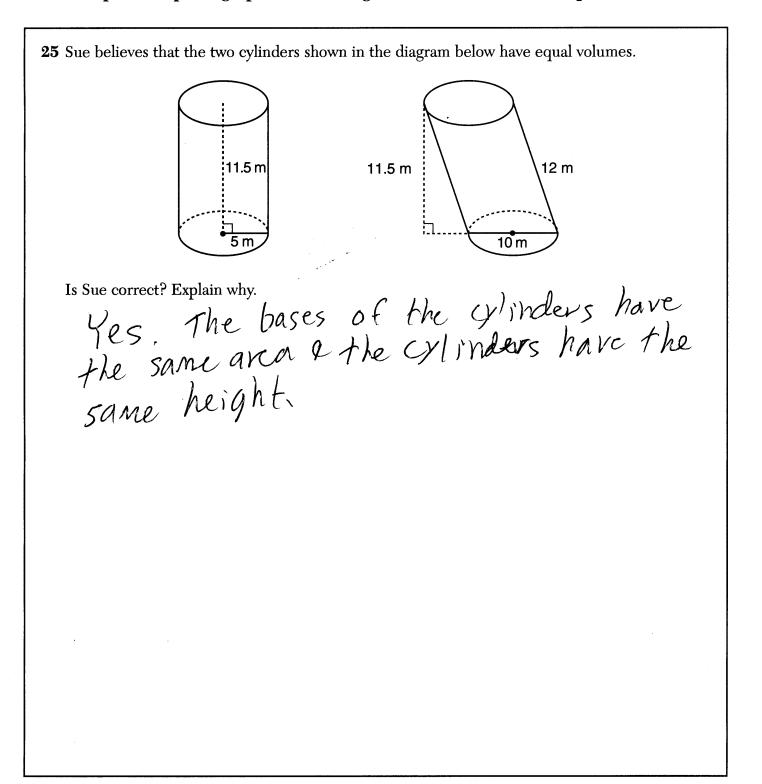


24 What is an equation of the perpendicular bisector of the line segment shown in the diagram below?

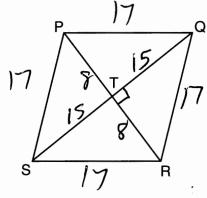


Part II

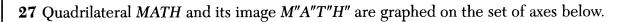
Answer all 7 questions in this part. Each correct answer will receive 2 credits. Clearly indicate the necessary steps, including appropriate formula substitutions, diagrams, graphs, charts, etc. Utilize the information provided for each question to determine your answer. Note that diagrams are not necessarily drawn to scale. For all questions in this part, a correct numerical answer with no work shown will receive only 1 credit. All answers should be written in pen, except for graphs and drawings, which should be done in pencil. [14]

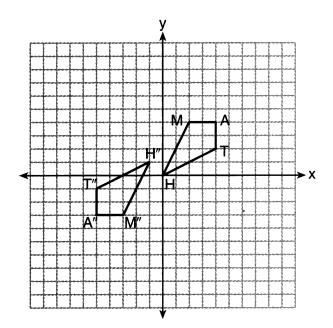


26 In the diagram of rhombus *PQRS* below, the diagonals \overline{PR} and \overline{QS} intersect at point *T*, PR = 16, and QS = 30. Determine and state the perimeter of *PQRS*.



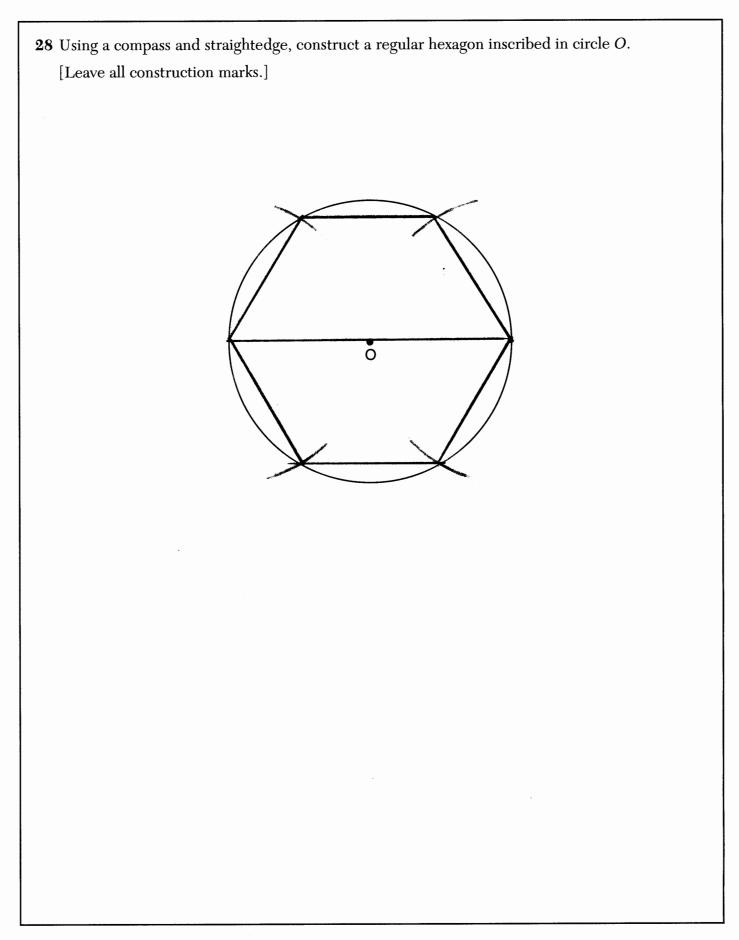
17 X4 : 68





Describe a sequence of transformations that maps quadrilateral MATH onto quadrilateral M"A"T"H".

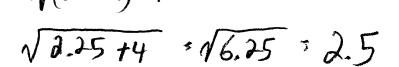
R1800 about (-1/2, 1/2)

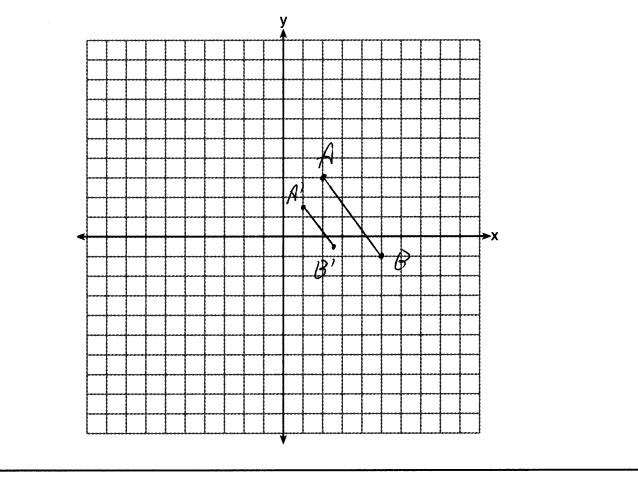


29 The coordinates of the endpoints of \overline{AB} are A(2,3) and B(5,-1). Determine the length of $\overline{A'B'}$, the image of \overline{AB} , after a dilation of $\frac{1}{2}$ centered at the origin.

[The use of the set of axes below is optional.]

A' (1, 1.5) B'(2.5,-.5) $\sqrt{(2.5-1)^2 + (-.5-1.5)^2}$





[OVER]

30 In the diagram below of $\triangle ABC$ and $\triangle XYZ$, a sequence of rigid motions maps $\angle A$ onto $\angle X$, $\angle C$ onto $\angle Z$, and \overline{AC} onto \overline{XZ} . Х 7 Determine and state whether $\overline{BC} \cong \overline{YZ}$. Explain why. Yes $LA \cong LX$, $LC \cong LZ$, $\overline{AC} \cong \overline{\chi Z}$ after a sequence of rigid motions which preserve distance & angle measure, so $AABC \cong AXYZ$ by ASA. BE = FZ by CPCTC.

31 Determine and state the coordinates of the center and the length of the radius of a circle whose equation is $x^2 + y^2 - 6x = 56 - 8y$. $\chi^{2} - 6x + 9 + \gamma^{2} + 8\gamma + 16 = 56 + 9 + 16$ $(x - 3)^{2} + (y + 4)^{2} = 81$ (3,-4) r;9 [17][OVER] Geometry - Aug. '17

10. V - I - II

Part III

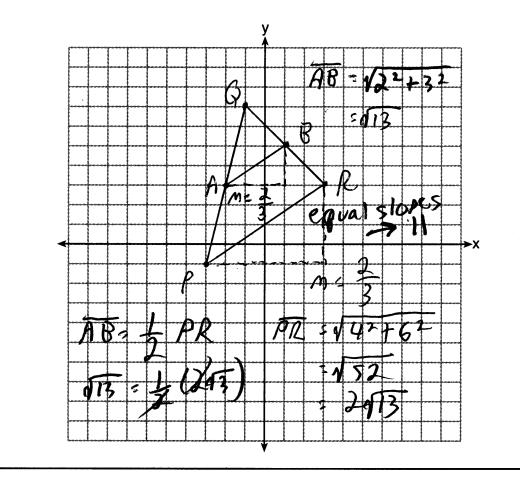
Answer all 3 questions in this part. Each correct answer will receive 4 credits. Clearly indicate the necessary steps, including appropriate formula substitutions, diagrams, graphs, charts, etc. Utilize the information provided for each question to determine your answer. Note that diagrams are not necessarily drawn to scale. For all questions in this part, a correct numerical answer with no work shown will receive only 1 credit. All answers should be written in pen, except for graphs and drawings, which should be done in pencil. [12]

32 Triangle PQR has vertices P(-3,-1), Q(-1,7), and R(3,3), and points A and B are midpoints of \overline{PQ} and \overline{RQ} , respectively. Use coordinate geometry to prove that \overline{AB} is parallel to \overline{PR} and is half the length of \overline{PR} .

[The use of the set of axes below is optional.]

$$M_{\overline{PQ}} \left(\frac{-3+1}{2}, \frac{-1+1}{2} \right) = A(-2, 3)$$

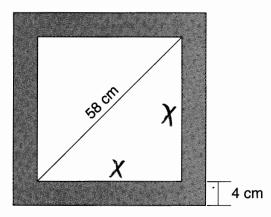
 $M_{\overline{PQ}} \left(\frac{3+1}{2}, \frac{-1+3}{2} \right) = B(-1, 5)$



33 In the diagram below of circle O, tangent \overrightarrow{EC} is drawn to diameter AC. Chord BC is parallel to secant \overline{ADE} , and chord AB is drawn. С Õ Prove: $\frac{BC}{CA} = \frac{AB}{EC}$ STATE MENT D Circle O, tangent EC to diameter AC, chord BCII secant ADE, chord, AB DAn angle inscribed in a semi-cirle is a right L 2) LB is a right angle DA radius drawn to a 3亿100 point of tangency is 1 to the tangent DI lines form rt Ls. 9) LELA is a right L SAll right Ls are = 5) LB = L ÉCA B) The transversal of 11 6 LBCA ≅ LCAE lines creates congrvent alternate interior Ls 6) [ABC ~] ECA 7) AA & Corresponding sides of Similar As are in D BC , AB proportion

34 Keira has a square poster that she is framing and placing on her wall. The poster has a diagonal 58 cm long and fits exactly inside the frame. The width of the frame around the picture is 4 cm.

.....



Determine and state the total area of the poster and frame to the *nearest tenth of a square centimeter*.

$$x^{2} + x^{2} = 58^{2}$$

 $2x^{2} = 3364$
 $x = 0.0000$

$$A \cdot (\overline{11682} + 8)^2 \approx 2402.2$$

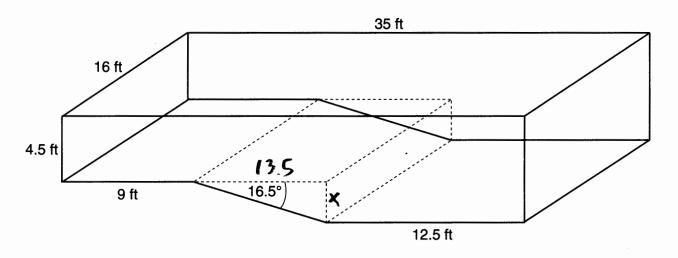
Part IV

Answer the 2 questions in this part. Each correct answer will receive 6 credits. Clearly indicate the necessary steps, including appropriate formula substitutions, diagrams, graphs, charts, etc. Utilize the information provided for each question to determine your answer. Note that diagrams are not necessarily drawn to scale. For all questions in this part, a correct numerical answer with no work shown will receive only 1 credit. All answers should be written in pen, except for graphs and drawings, which should be done in pencil. [12]

35 Isosceles trapezoid ABCD has bases \overline{DC} and \overline{AB} with nonparallel legs \overline{AD} and \overline{BC} . Segments AE, BE, CE, and DE are drawn in trapezoid ABCD such that $\angle CDE \cong \angle DCE$, $\overline{AE} \perp \overline{DE}$, and $\overline{BE} \perp \overline{CE}$.

C IU Prove $\triangle ADE \cong \triangle BCE$ and prove $\triangle AEB$ is an isosceles triangle.)tatement leasin ABCD is an isosceles trapezoid, 1 Given AEL DE, BEL CE, LOBELDCO AD = BC ZOBAO ZCEB are right Ls 3 I lines Form right Ls むむむ) All right angles are ≡ Base angles of an isosceles trapezoid are congruent subtraction postulate LDEA = LCEB LCDASLDCR LCDA-LCDE = LDCB-LDCE LEDA = LECB AAS ADE EDBLE EA = FB An isosceles 1 has 2 = ABB is an isosceles A sides [21][OVER] Geometry - Aug. '17

36 A rectangular in-ground pool is modeled by the prism below. The inside of the pool is 16 feet wide and 35 feet long. The pool has a shallow end and a deep end, with a sloped floor connecting the two ends. Without water, the shallow end is 9 feet long and 4.5 feet deep, and the deep end of the pool is 12.5 feet long.



If the sloped floor has an angle of depression of 16.5 degrees, what is the depth of the pool at the deep end, to the *nearest tenth of a foot*?

Find the volume of the inside of the pool to the nearest cubic foot. $9, \chi 16 \chi 4.5 = 648$ $13.5 \chi 16 \chi 4.5 = 977$ $12.5 \chi /6 \chi 8.5 = 1700$ $\frac{1}{2}(13.5)(16)(4) = 432$

648+972+432+1700= 3752

Question 36 is continued on the next page.

Question 36 continued

A garden hose is used to fill the pool. Water comes out of the hose at a rate of 10.5 gallons per minute. How much time, to the *nearest hour*, will it take to fill the pool 6 inches from the top? [1 ft³ = 7.48 gallons]

3752-(35×16×.5) = 3472 ×7.48 75,971 ,2473,4 10.5 60